This document is the **Accepted Manuscript version** of a Published Work that appeared in final form in **The Journal of Organic Chemistry 2020 85 (4), 2486-2503**, copyright © 2019, American Chemical Society after peer review and technical editing by the publisher. To access the final edited and published work see https://doi.org/10.1021/acs.joc.9b03174

Intramolecular Palladium(II)-catalyzed 6-endo C-H alkenylation directed by the remote N-protecting group. Mechanistic insight and application to the synthesis of dihydroquinolines

Asier Carral-Menoyo, Lia Sotorríos, Verónica Ortiz-de-Elguea, Aitor Diaz-Andrés, Nuria Sotomayor, Enrique Gómez-Bengoa, and Esther Lete

The Journal of Organic Chemistry 2020 85 (4), 2486-2503

DOI: 10.1021/acs.joc.9b03174

Intramolecular Palladium(II)-catalyzed 6-*endo* C-H alkenylation directed by the remote *N*-protecting group.

Mechanistic insight and application to the synthesis of dihydroquinolines

Asier Carral-Menoyo,<sup>a</sup> Lia Sotorríos,<sup>b</sup> Verónica Ortiz-de-Elguea,<sup>a</sup> Aitor Diaz-Andrés,<sup>a</sup> Nuria

Sotomayor, \*a Enrique Gómez-Bengoa\*b and Esther Lete\*a

<sup>a</sup>Departamento de Química Orgánica II, Facultad de Ciencia y Tecnología, Universidad del País Vasco / Euskal Herriko Unibertsitatea UPV/EHU. Apdo. 644. 48080 Bilbao (Spain)

<sup>b</sup>Departamento de Química Orgánica I, Facultad de Química, Universidad del País Vasco / Euskal Herriko Unibertsitatea UPV/EHU, Apdo. 1072. 20080 San Sebastián, Spain

nuria.sotomayor@ehu.es; enrique.gomez@ehu.es; esther.lete@ehu.es

**Abstract.** A protocol for the Pd(II)-catalyzed C-H alkenylation reaction of substituted *N*-allylanilines *via* an unusual 6-*endo* process has been developed. A DFT study of the mechanistic pathway has shown that the coordination of the remote protecting group to the palladium center is determinant for the control of the regioselectivity in favor of the 6-*endo* process. The reaction would proceed *via* prior

activation of the alkene. This procedure constitutes a mild and efficient method for the synthesis of 1,4-dihydroquinoline derivatives from simple and readily accessible substrates.

## Introduction

Transition-metal catalyzed C-H functionalization reactions of (hetero)arenes have emerged as very powerful tools for the formation of carbon-carbon bonds. and as a good alternative to traditional crosscoupling chemistry. No prefunctionalized coupling precursors, as halides or pseudohalides are required. though a stoichiometric oxidant is needed to regenerate the active catalytic species. These reactions can typically be carried out under mild conditions, even in aqueous media, avoiding the need for rigorous exclusion of oxygen. In the last years, there has been great progress in the intermolecular dehydrogenative Heck reaction (DHR) or Fujiwara –Moritani reaction.<sup>2</sup> This reaction consists of the Pd(II)—catalyzed direct coupling between a Csp<sup>2</sup>-hybridized reaction partner and an alkene followed by β-hydride elimination towards the site of initial migratory insertion, which formally provides a sp<sup>2</sup>–sp<sup>2</sup> carbon–carbon bond. The main issue of these type of reactions has been the control of site selectivity, that has been addressed by using either electronically activated substrates or directing groups/ligands are able to coordinate the metal center and facilitate the catalyst approach to the selected C-H.<sup>3</sup> The potential of its intramolecular variant for the synthesis of carbocyclic and heterocyclic frameworks, however, remains relatively underexplored, and has been mainly applied to electron-rich heteroarenes such as indole and pyrrole. As in related Heck cyclizations, the regioselectivity is determined by the ring size and the preferential exo processes, which has been attributed to the strain involved in the approach of the arylpalladium intermediate. Thus, annulated indoles and pyrroles have been prepared via 5-, 6and/or 7-exo-trig cyclizations of C-3 and/or C-2 substituted derivatives with unactivated alkenes.<sup>4</sup> The procedure has also been applied to the construction of benzofurans and chromenes using electron-rich arenes.<sup>5</sup> Specifically, our group has reported intramolecular dehydrogenative Heck reactions of aryl homoallyl ethers and N-homoallylanilines, which provide direct access to highly and diversely substituted chromenes and (dihydro)quinolines, respectively. On the other hand, endo-trig cyclizations are rare and have been reported when the *exo* processes are blocked, and the palladium hydride elimination is not possible, as described by Lu in the synthesis of carbazoles<sup>7</sup> (Scheme 1a).

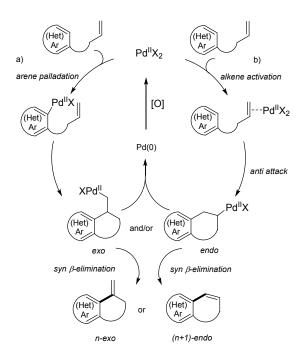
The palladium-catalyzed cyclization / carboalkoxylation of C-2 and C-3 alkenyl indoles to give carbazoles and cyclohepta[b]indoles via either 6 or 7-exo-trig, as well as 6-endo-trig processes is still an exception in dehydrogenative Heck-type cyclizations. Similarly, exo cyclizations are generally favored using activated alkenes (bearing an EWG). Thus, Pd(II)-catalyzed intramolecular reactions of Nphenylacrylamides afford oxindoles *via* formal 5-exo-trig processes, (Scheme 1b), and in some cases, even when β-hydride elimination is not possible, the Ar-Pd(II)-intermediate prefers to undergo a nucleophile capture or a subsequent C-H alkylation. 10 However, we have demonstrated that the intramolecular 6-endo-trig C-H alkenylation of related N-alkyl substituted N-phenylacrylamides gives 4-substituted quinolin-2[1H]-ones. 11 showing that the reaction can be switched to the β-position of the acrylamide by selecting the catalyst, oxidant, and experimental conditions. On the other hand, Glorius<sup>12</sup> has achieved the synthesis of indoles by a formal Pd(II)-catalyzed oxidative 5-endo cyclization of substituted N-arylenamine carboxylates, although, as in the work of Oestreich, 9 a free NH is required for the success of the reaction (Scheme 1c). The size of the formed ring can also be decisive for the regioselectivity, as in the cyclization of 1-(1H-indol-1-vl)prop-2-enone derivatives to give 3Hpyrrolo[1,2-a]indol-3-ones that takes place *via* a 5-endo-trig cyclization<sup>13</sup> (Scheme 1d).

Page 4 of 58

**Scheme 1.** Intramolecular Pd(II)-catalyzed alkenylation reactions through *endo* and *exo* processes.

Two alternative mechanistic pathways have been generally proposed for the initial palladation that would be determinant for the *endo/exo* selectivity (Scheme 2). The reaction could proceed through an arene metalation-alkene insertion (Scheme 2a) or alkene activation-arene insertion (Scheme 2b). Both reaction pathways have been proposed to explain *endo* and *exo* insertions, in some cases without providing experimental or theoretical evidences in favor of any of them. However, both pathways differ in the stereochemical outcome and may lead to the formation of different diastereomers using the appropriate substrate: in pathway a), the (hetero)aryl palladium(II) intermediate would undergo a *syn* olefin insertion, followed by *syn*  $\beta$ -hydride elimination. On the other hand, *anti* nucleophilic attack of the arene to the Pd(II) complex would take place on an Pd(II)-coordinated alkene (pathway b) In both cases, reductive elimination generates the reaction product and a Pd(0) complex that can be reoxidized to Pd(II). Thus, there is stereochemical support for a mechanism involving initial palladation of the (hetero)arene<sup>4a,5a,c</sup> or attack of the heteroarene to the palladium-complexed olefin. <sup>8,14</sup> This Friedel-Crafts

type mechanism has also been proposed for the obtention of oxyndoles (Scheme 1b),<sup>9</sup> but also, depending on the substrate used, different mechanismsm have been propsed, such as the electrophilic palladation of an electron rich enamine, followed by deprotonation of the aromatic ring (Scheme 1c).<sup>12</sup> Hence, a mechanistic understanding of the reaction is required in order to obtain selectively the desired reaction products. In the context of our interest in this type of cyclization reactions<sup>6,11</sup> we decided to study the Pd(II)-catalyzed intramolecular alkenylation of *N*-protected allyl anilines to obtain dihydroquinolines (DHQ) through a 6-endo process (Scheme 1d).



**Scheme 2.** Schematic mechanistic pathways for the intramolecular Pd(II)-catalyzed alkenylation reactions.

Partially hydrogenated quinolines are important structural frameworks present in a myriad of bioactive natural products and pharmaceuticals, as well as building blocks in organic synthesis.<sup>15</sup> Among them 1,4-dihydroquinolines (1,4-DHQ) have attracted special attention, due to their important biological activities. For example, 4-aryl-1,4-dihydroquinoline derivatives have been characterized as a novel class of ABCB1 inhibitors to reverse the multidrug resistance of anticancer drugs.<sup>16</sup> Besides, 1,4-dihydroquinoline is the core of the azapodophyllotoxins, known antiproliferative microtubule destabilizing agents that have expressed very pronounced antitumor activity.<sup>17</sup> 1,4-DHQ can also be

used as drug carriers for specific delivery to the CNS in the treatment of Alzheimer's disease<sup>18</sup> or cerebral ischemia/reperfusion injury,<sup>19</sup> as well as in the targeting of PET radioligands for brain imaging.<sup>20</sup> On the other hand, they are used as building blocks in the synthesis<sup>21</sup> of pyridoacridones, a family of marine alkaloids that exhibits an array of biological activities (Figure 1).<sup>22</sup> Therefore, the synthesis of substituted 1,4-dihydroquinolines is interesting in both synthetic and medicinal chemistry.

$$\begin{array}{c} R \\ CH_3O \\ R^1 \\ R^1 = Me, Bn \\ 4-aryl-1,4DHQ \\ ABCB1 inhibitor \\ \end{array}$$

**Figure 1**. Selected biologically active 1,4-dihydroquinolines

Although many examples of the catalytic synthesis of quinolines and tetrahydroquinolines have been reported,<sup>23</sup> there have been relatively few examples of the preparation of 1,4-dihydroquinoline derivatives. Herein we report a joint experimental and DFT study on the 6-endo cyclization on N-protected allyl anilines that has led to an efficient method for the synthesis of 1,4-dihydroquinoline derivatives from simple and readily accessible substrates. The protecting group on nitrogen atom has been shown to be crucial to favor the endo cyclization process.

## **Results and Discussion**

We selected carbamate **1aa** as a model substrate (Scheme 3), using as starting point the reaction conditions that had been previously optimized for the 6-endo cyclization of N-aryl acrylamides to quinolones. Under these conditions, quinoline **2** was obtained, although in a low yield (31%), together with decomposition products. Quinoline **2** would be obtained from a 6-endo cyclization followed by deprotection under the strongly acidic conditions, and further oxidation.

## Scheme 3. Cyclization of 1aa

Consequently, to avoid the deprotection and additional oxidation, we switched to milder reaction conditions, using dioxane as solvent and p-benzoquinone as the only oxidant (Table 1). The use of ptoluensulfonic acid is also important to enhance the reactivity probably through the formation of a more electrophilic Pd(II) species. Under these conditions, the 6-endo cyclization took place with complete regioselectivity, obtaining 1,2-dihydroquinoline 3aa in high isolated yield (85%) after 16 h at room temperature (Table 1, entry 1). Formation of indole 4aa, through a 5-exo process was not detected. Interestingly, when the protecting group is changed to a t-butyl carbamate (1ba, Table 1, entry 2), under the same reaction conditions the reaction was sluggish, obtaining **3ba** in much lower yield (38%), along with trace amounts of the 5-exo cyclization product 4ba (not isolated) and decomposition products. An increase in the catalyst loading to a 10 mol% (Table 1, entry 3) resulted in a faster reaction (1.5 h at room temperature). However, although the dihydroquinoline **3ba** was obtained in higher yield (58%), the reaction was not selective, isolating a significant amount of indole **4ba**, through a 5-exo process. The change of the palladium precatalyst (Table 1, entry 4) gave a similar result. The use of a monoprotected aminoacid<sup>24</sup> (Boc-Val-OH) in this case did not accelerate the reaction rate, and led also to a non selective reaction (entry 5), also when the palladium source was changed trying to obtain more electrophilic palladium intermediates (Table 1, entries 6 and 7). The use of benzyl carbamate 1ca led also to the regioselective formation of **3ca** (Table 1, entry 8). A significant difference in reactivity was observed when the nitrogen is protected as an amide: acetyl protected 1da (Table 1, entry 9), did not react at all under the conditions used for **1aa** (Table 1, entry 1). It was necessary to increase the catalyst loading and to heat the reaction to 70 °C to obtain full conversion (Table 1, entry 10). Although the 6endo cyclization was the major reaction pathway obtaining a good yield of 3da, indole 4da was also isolated from the reaction mixture. Thus, the protecting group used has a strong influence in both the reactivity and the regioselectivity of the reaction, obtaining the best results with the methyl carbamate.

**Table 1**. Optimization of reaction conditions: protecting group

Next, we extended the reaction to substrates bearing substituents on the alkene (1ab-al, Table 2). In all cases an electron rich aromatic ring was used, as we have previously shown in related reactions that it is required to obtain good reactivity.<sup>6</sup> It is noteworthy that in the all cases, the corresponding 1,4-dihydroquinolines 5 were obtained with complete regioselectivity. No formation of the indoles, or the corresponding 1,2-dihydroquinolines, was detected by NMR. Thus, 2-butenylaniline 1ab ( $R^1 = R^2 = CH_3$ ) gave only a moderate yield of 5ab (Table 2, 57%), also in the presence of Boc-Val-OH. However,

<sup>&</sup>lt;sup>a</sup> Yield (%) of isolated pure compound. <sup>b</sup> room temperature. <sup>c</sup> Boc-Val-OH (20 mol%) was used as ligand. <sup>d</sup> no reaction. <sup>e</sup> Yield determined by <sup>1</sup>H NMR using DMAP as internal standard (55% conversion). <sup>f</sup> Yield determined by <sup>1</sup>H NMR using DMAP as internal standard (51% conversion). <sup>g</sup> 70 °C.

the reaction is best suited for the synthesis of 4-aryl substituted dihydroquinolines obtaining **5ac-5al** with high yields and complete regioselectivity under the standard conditions (Table 2).

**Table 2**. Synthesis of 4-substituted dihydroquinolines 5.<sup>a</sup>

<sup>a</sup>Yield (%) of isolated pure product by column chromatography. <sup>b</sup> Boc-Val-OH (10 mol%) was used as ligand. <sup>c</sup> Pd(PhCN)<sub>2</sub>Cl<sub>2</sub> (5 mol%) was used as catalyst. <sup>d</sup> 1 mmol scale.

The use of Pd(PhCN)<sub>2</sub>Cl<sub>2</sub> in the reaction of **1ac** gave **5ac** in a similar yield (79%). However, the use of Boc-Val-OH as ligand improved significantly the yield (**5ac**, **5bc**, **5ak**). The yield of **5ac** was

comparable when the reaction was carried out in a 1 mmol scale (85 vs 89% yield). In this case, the use of the *t*-butyl carbamate as protecting group (**1bc**) did not imply a loss of selectivity, as **5bc** was obtained in similar yield, not detecting the formation of the indole in any case.

The regioselectivity of the reaction completely changed when electron withdrawing groups were introduced in the terminal position of the alkene (Table 3). Under the standard conditions, no reaction was observed for **1am**, and in this case, an increase of the catalyst loading to 10 mol% and heating to 70 °C was required. Under these conditions indole **4am** was selectively obtained in a moderate yield (Table 3, entry 1). The same result was obtained with the Boc-protected substrate **1bm**, although indole **4bm** was isolated with lower yield (Table 3, entry 2), observing decomposition of the substrate. The reaction could be extended to different esters **1an-1aq**, obtaining selectively the indoles **4** with moderate to good yields (Table 3, entries 3-6).

**Table 3**. Use electron deficient alkenes. Synthesis of indoles 4

entry 1 
$$R^1$$
  $R^2$  4  $Yield$ 

entry	1	$\mathbb{R}^1$	$\mathbb{R}^2$	4	Yield (%) <sup>a</sup>
1	1am	OCH <sub>3</sub>	CH <sub>3</sub>	4am	68
2	1bm	O <i>t</i> Bu	$CH_3$	4bm	41
3	1an	$OCH_3$	Et	4an	68
4	1ao	$OCH_3$	<i>n</i> Bu	4ao	63
5	1ap	$OCH_3$	<i>t</i> Bu	4ap	54
6	1aq	OCH <sub>3</sub>	Bn	4aq	78

<sup>&</sup>lt;sup>a</sup>Yield (%) of isolated pure product.

The results obtained show that the regioselectivity of the reaction is strongly influenced on one side by the protecting group on the nitrogen, and on the other side, by the nature of the alkene, leading to 6endo or 5-exo pathways. At this point, additional experiments were carried out in order to establish the scope and limitations of the reaction, and provide additional information on the possible reaction pathway. First, control experiments were carried out with **1ac** (Scheme 4a). In the absence of palladium, the reaction does not take place and unreacted **1ac** is recovered after 24 h at rt. When the reaction was carried out in the absence of *p*-TsOH, decomposition products were obtained. Finally, just a minor amount of **5ac** (<5%) was observed by <sup>1</sup>H NMR when the reaction was performed with no oxidant. The reaction is not compatible with substitution on the internal position of the alkene. Under standard conditions, **1ar** was unreactive, whereas only decomposition products were obtained when the reaction was heated at 70 °C (Scheme 4b). The influence of the protecting group on nitrogen is clear, as only decomposition products were obtained when *N*-methyl aniline **1ea** is treated under the standard reaction conditions at rt or at 70 °C. (Scheme 4c).

c) OCH<sub>3</sub>  $PdCl_2(CH_3CN)_2 (5 \text{ mol}\%)$  p-BQ (1 equiv.) DTSOH (1 equiv.) dioxane, rt, 2.5 hor 70 °C, 1 h

Scheme 4. Additional experiments

1ar

In view of these results, we next studied the effect of a *p*-toluensulfonyl group under the reaction conditions. Recently, *N*-allyl-arylsulfonamides have been used as precursors of tetrahydroquinolines in

a palladium catalyzed cascade reaction with benzenesulfonyl chlorides.<sup>25</sup> The proposed mechanism involves the initial coordination of the alkene to an arylpalladium(II) intermediate formed by oxidative addition of the sulfonyl chloride to Pd(0). Although the reaction results in a formal 6-endo cyclization, the proposed mechanistic pathway does not involve the cyclization of a substituted alkene. Under our reaction conditions, sulfonamide **1fa** gave 1,2-dihydroquinoline **3fa** with complete regioselectivity in an excellent yield (Table 4, entry 1), comparable to that obtained with carbamate **1aa** (Table 1, entry 1). However, **1fb** afforded a regioisomeric mixture of 1,2- and 1,4-dihydroisoquinolines **3fb** and **5fb** (Table 4, entry 2). In addition, **5fc** and **5fd** were selectively obtained, although with moderate yields (Table 4, entries 3 and 4).

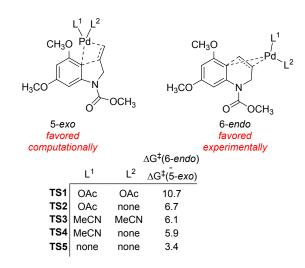
**Table 4**. Use of *N*-tosyl-protected anilines **1f** 

entry	1	R <sup>1</sup>	3	Yield (%) <sup>a</sup>	5	Yield (%) <sup>a</sup>
1	1fa	Н	3fa	87	5fa	-
2	1fb	$CH_3$	3fb	64	5fb	26
3	1fc	Ph	3fc	-	5fc	42
4	1fd	Bn	3fd	-	5fd	60

<sup>&</sup>lt;sup>a</sup>Yield (%) of isolated pure product.

At this point, we decided to examine this reactivity pattern computationally, to get a more precise insight on the mechanistic course of the reaction. Substrate **1aa** was considered a useful starting point

for DFT calculations,<sup>26</sup> to explore the main role of the palladium catalyst in the mechanism (alkene activation or arene palladation, Scheme 2), and the subsequent 5-exo/6-endo selectivity of the cyclization process. Three key features of the reaction ought to be explained during the study, namely, the unusual 6-endo selectivity, the large influence of the *N*-protecting group on the reaction outcome, and the preference for 1,2- or 1,4-dihydroquinoline final product depending on the nature of the substituent at the alkene terminus. According to Scheme 2a, a hypothetical arene palladation would be followed by a syn insertion of the alkene into the Ar-Pd bond, which could occur through 5-exo or 6-endo pathways. Interestingly, the DFT computed activation barriers for palladium complexes of very diverse electronic properties show a general high preference for 5-exo insertion (Figure 2) in disagreement with the experimental results.



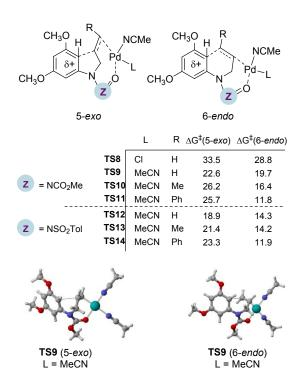
**Figure 2.** Computed activation energies for the alkene insertion into the Ar-Pd bond with complexes of different electronic properties

While this phenomenon presents no exception, more electron rich complexes like the anionic Pd(II) species in **TS1** show the largest *exo/endo* energy difference ( $\Delta\Delta G^{\dagger} = 10.7$  kcal/mol). Decreasing the electronic charge in the metal center reduces consistently the *exo* preference (note the trend from **TS1** to **TS5** in Figure 2), but even the dicationic Pd complex in **TS5**, which lacks L1 and L2, is still not able to explain the formation of the quinoline moiety ( $\Delta\Delta G^{\dagger} = 3.4$  kcal/mol). Thus, these data served to clearly

discard a mechanism involving cyclization after a previous arene palladation step, as hypothesized in Scheme 2a.

Meanwhile, low activation barriers were measured when the palladium complexes are activating the alkene towards a S<sub>E</sub>Ar cyclization step (Scheme 2b). However, once again, the major product of the reaction was predicted to be the 5-exo derivative, by a difference of 0.8 kcal/mol when an acetate is coordinated to the metal centre (TS6, Figure 3) and 2.2 kcal/mol for the chloride derivative. Noteworthy, if the coordination of the oxygen of the carbamate to the palladium centre is considered (Figure 4),<sup>27</sup> the interesting effect of a complete inversion of the *endo/exo* selectivity is observed. In all cases, the quinoline adduct becomes the preferred adduct (TS8-TS11), as experimentally noted. If a chloride is still coordinated to palladium, as in **TS8**, the activation energies are high, over 28 kcal/mol. The replacement of the chloride by a second molecule of MeCN reduces the values below 20 kcal/mol, predicting a feasible reaction in the experimental conditions. The endo regionelectivity is general for terminal (TS9) and substituted alkenes (TS10 and TS11), and the energy difference with respect to the 5-exo counterparts is always high (3.0-10.0 kcal/mol), ensuring a complete regionelectivity. Even more, the tosylamide group can play a similar role, and the activation energies for the 6-endo approach are in the three cases (TS12-TS14) largely lower than those of the 5-exo transition states. The sense of regioselectivity seems logical, since the coordination of the carbamate to palladium induces a larger ring strain in the exo structures. On the other hand, the participation of the carbamate in the reaction through intramolecular coordination to the metal can help explaining the effect of the different substituents of nitrogen (Table 1). For example, increasing the steric bulkiness of the carbamate (OtBu, Table 1, entries 2-8) or replacing the carbamate by an amide (Table 1, entries 9-10) can reduce their coordination ability. affecting negatively the reactivity and/or selectivity of the process.

**Figure 3.** Predicted *endo/exo* selectivity of the S<sub>E</sub>Ar to the Pd(II) activated alkene



**Figure 4.** Computed activation energies for the cyclization after alkene activation by the Pd complexes.

The formation of different amounts of 1,2- or 1,4-dihydroquinoline products depending on the substitution at the alkene terminus is difficult to rationalize at the first sight. Thus, we calculated the β-elimination of the H atoms at the 2 or 4 positions of the cyclized palladium complexes, to ascertain whether the adduct formation is under kinetic or thermodynamic control. Interestingly, the calculations show that the 1,2-dihydro adduct 3 is slightly (*ca.* 1 kcal/mol) more stable than 5 regardless the R substituent (hydrogen, methyl, phenyl) present in the benzylic position, in complete disagreement with the results in Table 4. Thus, the regioselectivity is not dictated by the relative stability of adducts 3 and 5. Gratifyingly, during the study of the kinetic conditions, the substrate bearing a terminal alkene (R=H,

**TS15**, Figure 5) was predicted to be deprotonated preferentially ( $\Delta\Delta G^{\dagger} = 2.4 \text{ kcal/mol}$ ) at the benzylic position to afford the 1,2-dihydro adduct, as in the experimental result (entry 1, Table 4). The conjugation of the forming double bond is probably responsible for this behavior. On the other hand, with phenyl as substituent (**TS17**), the computed and experimental selectivities also match, favoring the major 1,4-dihydro product. The steric hindrance between MeO/Ph and Ph/Pd moieties probably induces a severe increase in the activation barrier of the 1,2-dihydro transition state. The methyl group shows a mixed behavior; while **TS16** is energetically in between the two other cases, the reaction is experimentally non-selective (entry 2, Table 4). Nonetheless, the calculations are not able to predict correctly the right sense of selectivity for the methyl case, probably due to its borderline character.

CH<sub>3</sub>O R H NCMe CH<sub>3</sub>O R NCMe NCMe NCMe 
$$CH_3O$$
 R NCMe  $CH_3O$  R NCMe  $CH_3O$  N NCMe  $CH_3O$  NCMe  $CH_3O$  N NCMe  $CH_3O$  NCMe  $CH_3O$  N NCMe  $CH_3O$  NCMe  $CH_3O$  N NCMe  $CH_3O$  N NCMe  $CH_3O$  N NCMe  $CH_3O$  N NCMe

**Figure 5.** Computed activation energies for the  $\beta$ -elimination step, and comparison of the 1,2- and 1,4-dihydro pathways

Along these lines, we also found that the reaction is not stereospecific, and the 1,4-dihydroquinoline is formed, regardless of the geometry of the double bond in the starting material. Thus, (*Z*)-1ac required heating at 70° C and 10 mol% of catalyst to react, but yielded 1,4-dihydroquinoline 5ac with good yield, not detecting the formation of the 1,2-dihydroquinoline (Scheme 5a). A mechanism involving a palladium catalyzed Claisen rearrangement followed by a 5-exo oxidative cyclization has been proposed for the obtainment of benzofurans from allyl aryl ethers. To rule out a related mechanism for the formation of the dihydroquinolines, the Claisen transposition product of 1aa (o-allylaniline 6) was prepared. Under the standard reaction conditions, the aza-Wacker reaction took place efficiently in only 3 h at rt, but exclusively through a 5-exo pathway, leading to 2-methylindole 7 in high yield (Scheme

5b). Finally, we studied the cyclization reaction using a chiral non-racemic carbamate as protecting group on the nitrogen. For this purpose, we selected the carbamate derived from (–)-menthol as protecting group. We reasoned that the coordination of the carbonyl with palladium in transition states such as those depicted in Figure 4 could favor a closer disposition of the auxiliary to the stereocenter being formed, and thus some extent of diastereoselectivity could be obtained that would not be expected without the coordination effect. As shown on Scheme 6, the reaction took place in good yield, and with modest, but appreciable, diastereoselectivity in the case of **5gc.**<sup>28</sup> Thus, the possibility of a modest 1,7-induction supports the coordination of the remote protecting group with palladium in the transition state leading to the C-C bond formation.

**Scheme 5.** Additional experiments

Scheme 6. Cylization of carbamates 1g.

To sum up, a reaction pathway proposal in accordance with the computational and experimental data is shown in Scheme 7. Thus, the cyclization reaction would involve attack of the electron-rich aromatic ring onto the palladium-complexed olefin of **A**. As discussed earlier (see Figures 3 and 4), the formation

of intermediate **B** through a 6-endo process would be energetically favored by the effect of the coordination of palladium to the oxygen atom of protecting group on nitrogen. Finally, syn  $\beta$ -hydride elimination of H-2 or H-4 would account for the formation of 1,2-dihydro- or 1,4-dihydroquinolines **3** or **5** respectively. The formation of the more stable 1,2-dihydroquinoline is favored when  $R^2 = H$ , whereas H-4 elimination is preferential when  $R^2 = Ar$  (Figure 5).

$$\begin{array}{c} \text{OCH}_3\\ \text{H}_3\text{CO} \\ \text{N} \\ \text{R}^2\\ \text{OX} \\ \text{Pd}^{\parallel}\text{L}_n\\ \text{OCH}_3\\ \text{OCH}_3\\ \text{Alkene activation}\\ \text{OCH}_3\\ \text{Alkene activation}\\ \text{OCH}_3\\ \text{Allene activation}\\ \text{OCH}_3\\ \text{Allene activation}\\ \text{CH}_3\text{OCH}_3\\ \text{Allene activation}\\ \text{Allene acti$$

**Scheme 7.** Mechanistic proposal.

In conclusion, an efficient procedure for the synthesis of 4-substituted 1,4-dihydroquinolines via Pd(II)-catalyzed 6-endo intramolecular C-H alkenylation reaction of readily accessible N-allylanilines has been developed. The regioselectivity is controlled by the nature of the protecting group on the nitrogen atom. DFT studies have provided understanding of the factors that govern this unusual 6-endo process, in agreement with the observed outcome of these cyclizations. The reaction proceeds via prior activation of the alkene, being the coordination of the remote protecting group to the palladium center crucial to favor the formation of the six-membered ring

## **Experimental Section**

General experimental methods. Melting points were determined in unsealed capillary tubes and are uncorrected. IR spectra were obtained using an ATR. NMR spectra were recorded at 20-25 °C, at 300 MHz for ¹H and 75.5 MHz for ¹³C in CDCl₃ solutions. Assignments of individual ¹³C and ¹H resonances are supported by DEPT experiments and 2D correlation experiments (COSY, HSQCed or HMBC). Mass spectra were recorded under electron impact (EI) at 70 eV, chemical ionization (CI) at 230 eV, or with an ESI⁺ source. Exact mass was obtained using a TOF detector. TLC was carried out with 0.2 mm thick silica gel plates. Visualization was accomplished by UV light. Flash column chromatography was performed on silica gel (230-400 mesh). All solvents used in reactions were anhydrous and purified according to standard procedures. All air- or moisture-sensitive reactions were performed under argon; the glassware was dried (130 °C) and purged with argon. Heating blocks with temperature control were used, when necessary, for the reactions that required heating. Palladium catalysts were commercially available, and were used without further purification: PdCl₂(CH₃CN)₂ (99% purity), Pd(OAc)₂ (98%) and Pd(CHCN)₄(BF₄)₂ (99.9%).

Computational methods. All structures were optimized using density functional theory (DFT) as implemented in Gaussian with B3LYP as functional, 6-31G\*\* as basis set for non-metallic atoms, and LANL2DZ as basis set for palladium. Final energies were obtained performing single-point calculations on the previously optimized structures using the M06 functional, 6-311+G\*\* as basis set for non-metallic atoms and SDD for palladium. Solvation factors were introduced with the IEF-PCM method, using 1,4-dioxane as solvent. The stationary points were characterized by frequency calculations in order to verify that they have the right number of imaginary frequencies.

**Synthesis of substituted** *N***-allylanilines 1.** Substrates **1** were prepared following the synthetic schemes described in the Supporting Information (Schemes S1, S2 and S3).

Alkylation reactions. Synthesis of substituted *N*-allylanilines 1a,b,c,g. General procedure (Scheme S1 a and c). Over a solution of the corresponding *N*-protected 3,5-dimethoxyaniline (1 mmol) in dry DMF (15 mL) at 0 °C under argon atmosphere, NaH (60 % in mineral oil) (1.1 mmol) was added. The reaction was stirred at 0 °C for 1 h, and afterwards, the corresponding allyl chloride (1.2 mmol) was

added. Then, the reaction was allowed to warm up to room temperature and stirred for 3-7.5 h. Afterwards, water (20 mL) was added and the aqueous layer was extracted with AcOEt (3  $\times$  15 mL). The organic extracts were dried (Na<sub>2</sub>SO<sub>4</sub>) and concentrated *in vacuo*. Flash column chromatography (silica gel, hexane/AcOEt) afforded the corresponding *N*-substituted *N*-allyl-3,5-dimethoxyanilines **1aa-1gc**.

Methyl allyl(3,5-dimethoxyphenyl)carbamate (1aa). Prepared from methyl (3,5-dimethoxyphenyl)carbamate (0.64 g, 3.03 mmol), NaH (60% in mineral oil) (0.13 g, 3.33 mmol) and allyl chloride (0.30 mL, 3.64 mmol). The reaction mixture was stirred at room temperature for 3 h. After work-up and purification by flash column chromatography (silica gel, hexane/AcOEt 7/3) **1aa** was obtained as an oil (0.69 g, 91 %): <sup>1</sup>H NMR (300 MHz, CDCl<sub>3</sub>):  $\delta$  3.64 (s, 3H), 3.69 (s, 6H), 4.15-4.21 (m, 2H), 5.05- 5.17 (m, 2H), 5.86 (ddt, J = 17.0, 10.2, 5.8 Hz, 1H), 6.30 (t, J = 2.2 Hz, 1H), 6.36 (d, J = 2.2 Hz, 2H) ppm; <sup>13</sup>C{<sup>1</sup>H} NMR (75.5 MHz, CDCl<sub>3</sub>):  $\delta$  52.7, 53.2, 55.2, 98.5, 106.1, 116.9, 133.9, 143.7, 155.6, 160.7 ppm; IR (ATR): 1702 cm<sup>-1</sup>; MS (EI) m/z (rel intensity): 251.1 (M<sup>+</sup>, 93), 236.1 (100); HRMS (CI-TOF): calcd. for C<sub>13</sub>H<sub>18</sub>NO<sub>4</sub>: 252.1236 [MH<sup>+</sup>]; found, 252.1234.

(E)-Methyl-but-2-en-1-yl(3,5-dimethoxyphenyl)carbamate (1ab). Prepared from methyl (3,5-dimethoxyphenyl)carbamate (0.46 g, 2.20 mmol), NaH (60% in mineral oil) (96.7 mg, 2.42 mmol) and (E)-1-chlorobut-2-ene (0.26 mL, 2.64 mmol). The reaction mixture was stirred at room temperature for 7 h. After work-up and purification by flash column chromatography (silica gel, hexane/AcOEt 8/2) 1ab was obtained as an oil and as a mixture of rotamers in a 75:25 ratio (0.51 g, 88 %): <sup>1</sup>H NMR (300 MHz, CDCl<sub>3</sub>):  $\delta$  1.57 (d, J = 6.0 Hz, 3H, minor rotamer), 1.64-1.68 (m, 3H, major rotamer), 3.69 (s, 3H, both rotamers), 3.76 (s, 6H, both rotamers), 4.07-4.22 (m, 2H, major rotamer), 4.27 (d, J = 6.3 Hz, minor rotamer), 5.53-5.62 (m, 2H, both rotamers), 6.33-6.40 (m, 3H, both rotamers) ppm; <sup>13</sup>C { <sup>1</sup>H } NMR (75.5 MHz, CDCl<sub>3</sub>):  $\delta$  12.8 (minor rotamer), 17.7 (major rotamer), 47.2 (minor rotamer), 52.6 (major rotamer), 52.8 (both rotamers), 55.3 (both rotamers), 98.6 (major rotamer), 98.7 (minor rotamer), 106.4 (both rotamers), 126.1 (minor rotamer), 126.5 (major rotamer), 127.1 (minor rotamer), 128.6 (major rotamer), 143.8 (both rotamers), 155.7 (major rotamer), 155.8 (minor rotamer), 160.7 (minor rotamer),

160.8 (major rotamer) ppm; IR (ATR): 1702 cm<sup>-1</sup>; MS (EI) m/z (rel intensity): 265.2 (M<sup>+</sup>, 49), 236.1 (100); HRMS (ESI-TOF): calcd. for  $C_{14}H_{20}NO_4$ : 266.1392 [MH<sup>+</sup>]; found, 266.1403

Methyl cinnamyl(3,5-dimethoxyphenyl)carbamate (1ac). Prepared from methyl (3,5-dimethoxyphenyl)carbamate (0.30 g, 1.43 mmol), NaH (60% in mineral oil) (62.9 mg, 1.57 mmol) and cinnamyl chloride (0.24 mL, 1.71 mmol). The reaction mixture was stirred at room temperature for 3 h. After work-up and purification by flash column chromatography (silica gel, hexane/AcOEt 7/3) **1ac** was obtained as an oil (0.45 g, 70 %):  $^{1}$ H NMR (300 MHz, CDCl<sub>3</sub>):  $\delta$  3.74 (s, 9H,), 4.40 (d, J = 6.2 Hz, 2H), 6.07-6.60 (m, 5H,), 7.12-7.41 (m, 5H) ppm;  $^{13}$ C { $^{1}$ H} NMR (75.5 MHz, CDCl<sub>3</sub>):  $\delta$  52.9, 53.0, 55.4, 98.8, 106.5, 125.1, 126.5, 127.7, 128.6, 132.6, 136.7, 143.7, 155.9, 160.9 ppm; IR (ATR): 1702 cm<sup>-1</sup>; MS (EI) m/z (rel intensity): 327.2 (M<sup>+</sup>, 16), 236.1 (56), 117.1 (100); HRMS (ESI-TOF): calcd. for C<sub>19</sub>H<sub>22</sub>NO<sub>4</sub>: 328.1549 [MH<sup>+</sup>]; found, 328.1565.

Methyl (*Z*)-(3,5-dimethoxyphenyl)(3-phenylallyl) carbamate ((*Z*)-1ac). Prepared from methyl (3,5-dimethoxyphenyl)carbamate (0.45 g, 2.1 mmol), NaH (60% in mineral oil) (93.5 mg, 2.3 mmol) and (*Z*)-(3-chloroprop-1-en-1-yl)benzene<sup>29</sup> (0.39 g, 2.5 mmol). The reaction mixture was stirred at room temperature for 5.5 h. After work-up and purification by flash column chromatography (silica gel, hexane/AcOEt 8/2) afforded (*Z*)-1ac as a solid (0.54 g, 78 %): mp (CH<sub>2</sub>Cl<sub>2</sub>) 65-67 °C; <sup>1</sup>H NMR (300 MHz, CDCl<sub>3</sub>): δ 3.72 (s, 6H), 3.74 (s, 3H), 4.60 (dd, J = 6.3, 1.8 Hz, 2H), 5.84 (dt, J = 12.0, 6.3 Hz, 1H), 5.35-5.38 (m, 1H), 6.39 (d, J = 2.0 Hz, 2H), 6.58 (d, J = 12.0 Hz, 1H), 7.11-7.35 (m, 5H) ppm;  $^{13}$ C{<sup>1</sup>H} NMR (75.5 MHz, CDCl<sub>3</sub>): δ 48.7, 53.0, 55.3, 98.8, 105.1, 127.1, 128.3, 128.7, 128.8, 131.1, 136.5, 143.5, 155.8, 160.8 ppm; IR (ATR): 1690 cm<sup>-1</sup>; MS (ESI) m/z (rel intensity): 328.2 (MH<sup>+</sup>, 60), 224.1 (100); HRMS (ESI-TOF): calcd. for C<sub>19</sub>H<sub>22</sub>NO<sub>4</sub>: 328.1549 [MH<sup>+</sup>]; found, 328.1548.

Methyl (3,5-dimethoxyphenyl)(2-methylallyl)carbamate (1ar). Prepared from methyl (3,5-dimethoxyphenyl)carbamate (0.22 g, 1.05 mmol), NaH (60% in mineral oil) (46.3 mg, 1.16 mmol) and 3-chloro-2-methylprop-1-ene (0.12 mL, 1.26 mmol). The reaction mixture was stirred at room temperature for 3 h. After work-up and purification by flash column chromatography (silica gel, hexane/AcOEt 6/4) 1ar was obtained as an oil (0.25 g, 89 %):  $^{1}$ H NMR (300 MHz, CDCl<sub>3</sub>):  $\delta$  1.75 (s,

3H), 3.71 (s, 3H), 3.76 (s, 6H), 4.18 (s, 2H), 4.80-4.88 (m, 2H), 6.30-6.36 (m, 1H), 6.41 (d, J = 1.5 Hz, 2H) ppm;  $^{13}$ C{ $^{1}$ H} NMR (75.5 MHz, CDCl<sub>3</sub>):  $\delta$  20.1, 53.0, 55.4, 56.2, 98.2, 104.9, 112.0, 141.2, 143.9 (C<sub>1</sub>), 156.0, 160.6 ppm; IR (ATR): 1706 cm<sup>-1</sup>; MS (EI) m/z (rel intensity): 265.2 (M<sup>+</sup>, 80), 250.2 (100); HRMS (ESI-TOF): calcd. for C<sub>14</sub>H<sub>20</sub>NO<sub>4</sub>: 266.1392 [MH<sup>+</sup>]; found, 266.1401.

tert-Butyl allyl(3,5-dimethoxyphenyl)carbamate (1ba). Prepared from tert-butyl (3,5-dimethoxyphenyl)carbamate (0.47 g, 1.86 mmol), NaH (60% in mineral oil) (82.0 mg, 2.05 mmol) and allyl chloride (0.18 mL, 2.24 mmol). The reaction mixture was stirred at room temperature for 4 h. After work-up and purification by flash column chromatography (silica gel, hexane/AcOEt 9/1) **1ba** was obtained as an oil (0.39 g, 72 %): <sup>1</sup>H NMR (300 MHz, CDCl<sub>3</sub>): δ 1.46 (s, 9H), 3.76 (s, 6H), 4.20 (d, J = 5.5 Hz, 2H), 5.07-5.23 (m, 2H), 5.92 (qd, 1H, J = 10.6, 5.5 Hz), 6.31 (t, J = 2.0 Hz, 1H), 6.42 (d, J = 2.0 Hz, 2H) ppm; <sup>13</sup>C{<sup>1</sup>H} NMR (75.5 MHz, CDCl<sub>3</sub>): δ 28.3, 53.0, 55.3, 80.4, 97.9, 104.8, 116.3, 134.4, 144.4, 154.2, 160.5 ppm; IR (ATR): 1699 cm<sup>-1</sup>; MS (ESI) m/z (rel intensity): 294.2 (MH<sup>+</sup>, 6), 238.1 (100); HRMS (ESI-TOF): calcd. for C<sub>16</sub>H<sub>24</sub>NO<sub>4</sub>: 294.1705 [MH<sup>+</sup>]; found, 294.1715.

tert-Butyl cinnamyl(3,5-dimethoxyphenyl)carbamate (1bc). Prepared from tert-butyl (3,5-dimethoxyphenyl)carbamate (0.63 g, 2.50 mmol), NaH (60% in mineral oil) (0.11 g, 2.75 mmol) and cinnamyl chloride (0.42 mL, 3.00 mmol). The reaction mixture was stirred at room temperature for 7.5 h. After work-up and purification by flash column chromatography (silica gel, hexane/AcOEt 9/1) 1bc was obtained as a solid (0.91 g, 98 %): mp (CH<sub>2</sub>Cl<sub>2</sub>) 63-64 °C; <sup>1</sup>H NMR (300 MHz, CDCl<sub>3</sub>): δ 1.48 (s, 9H), 3.76 (s, 6H), 4.40 (d, J = 6.2 Hz, 2H), 6.22-6.38 (m, 2H), 6.39-6.57 (m, 3H,), 7.18-7.42 (m, 5H) ppm; <sup>13</sup>C{<sup>1</sup>H} NMR (75.5 MHz, CDCl<sub>3</sub>): δ 28.3, 52.6, 55.4, 80.5, 98.1, 105.0, 125.8, 126.4, 127.5, 128.5, 131.9, 136.9, 144.6, 154.3, 160.6 ppm; IR (ATR): 1685 cm<sup>-1</sup>; MS (ESI) m/z (rel intensity): 370.2 (MH+, 6), 314.1 (100); HRMS (ESI-TOF): calcd. for C<sub>22</sub>H<sub>28</sub>NO<sub>4</sub>: 370.2018 [MH+]; found, 370.2024.

**Benzyl** allyl(3,5-dimethoxyphenyl)carbamate (1ca). Prepared from benzyl (3,5-dimethoxyphenyl)carbamate (0.40 g, 1.41 mmol), NaH (60% in mineral oil) (61.9 mg, 1.55 mmol) and allyl chloride (0.14 mL, 1.69 mmol). The reaction mixture was stirred at room temperature for 5 h. After work-up and purification by flash column chromatography (silica gel, hexane/AcOEt 9/1) **1ca** was

obtained as an oil (0.40 g, 86 %): <sup>1</sup>H NMR (300 MHz, CDCl<sub>3</sub>):  $\delta$  3.76 (s, 6H), 4.28 (dt, J = 5.8, 1.4 Hz, 2H), 5.12- 5.24 (m, 4H), 5.85-6.03 (m, 1H), 6.37 (t, J = 2.2 Hz, 1H), 6.43 (d, J = 2.2 Hz, 2H), 7.25-7.41 (m, 5H) ppm; <sup>13</sup>C{<sup>1</sup>H} NMR (75.5 MHz, CDCl<sub>3</sub>):  $\delta$  53.3, 55.3, 67.3, 98.8, 106.1, 117.1, 127.8, 127.9, 128.4, 133.9, 136.6, 143.8, 155.1, 160.7 ppm; IR (ATR): 1702 cm<sup>-1</sup>; MS (ESI) m/z (rel intensity): 328.2 (MH<sup>+</sup>, 93); HRMS (ESI-TOF): calcd. for C<sub>19</sub>H<sub>22</sub>NO<sub>4</sub>: 328.1541 [MH<sup>+</sup>]; found, 328.1558.

*N*-Allyl-*N*-(3,5-dimethoxyphenyl)acetamide (1da). Prepared from *N*-(3,5-dimethoxyphenyl)acetamide (0.28 g, 1.43 mmol), NaH (60% in mineral oil) (62.9 mg, 1.57 mmol) and allyl chloride (0.14 mL, 1.72 mmol). The reaction mixture was stirred at room temperature for 3 h. After work-up and purification by flash column chromatography (silica gel, hexane/AcOEt 5/5) **1da** was obtained as an oil (0.32 g, 97 %): <sup>1</sup>H NMR (300 MHz, CDCl<sub>3</sub>):  $\delta$  1.80 (s, 3H), 3.67 (s, 6H), 4.26 (d, J = 6.2 Hz, 2H), 5.02- 5.20 (m, 2H), 5.87 (ddt, J = 16.8, 10.7, 6.2 Hz, 1H), 6.31 (d, J = 2.1 Hz, 2H), 6.42 (t, J = 2.1 Hz, 1H) ppm; <sup>13</sup>C{<sup>1</sup>H} NMR (75.5 MHz, CDCl<sub>3</sub>):  $\delta$  22.5, 51.8, 55.4, 99.5, 106.4, 117.7, 133.3, 144.7, 161.2, 169.9 ppm; IR (ATR): 1652 cm<sup>-1</sup>; MS (EI) m/z (rel intensity): 235.1 (M<sup>+</sup>, 84), 192.1 (100); HRMS (CI-TOF): m/z calcd. for C<sub>13</sub>H<sub>18</sub>NO<sub>3</sub>: 236.1287 [MH<sup>+</sup>]; found, 236.1294.

(1*R*,2*S*,5*R*)-2-Isoprpyl-5-methylcyclohexyl allyl(3,5-dimethoxyphenyl)carbamate (1ga). Prepared from (1*R*,2*S*,5*R*)-2-isopropyl-5-methylcyclohexyl (3,5-dimethoxyphenyl)carbamate (**A**, see below) (0.45 g, 1.36 mmol), NaH (60% in mineral oil) (59.6 mg, 1.49 mmol) and allyl chloride (0.13 mL, 1.63 mmol). The reaction mixture was stirred at room temperature for 4 h. After work-up and purification by flash column chromatography (silica gel, hexane/AcOEt 9/1) **1ga** was obtained as an oil (0.37 g, 72 %): [ $\alpha$ ]<sub>D</sub><sup>20</sup> –36.9 (c 2.75, CH<sub>2</sub>Cl<sub>2</sub>); <sup>1</sup>H NMR (300 MHz, CDCl<sub>3</sub>):  $\delta$  0.73-0.93 (m, 10H), 0.93-1.14 (m, 2H), 1.22-1.38 (m, 1H), 1.39-1.57 (m, 1H), 1.58-1.71 (m, 2H), 1.86-1.99 (m, 1H), 2.05-2.16 (m, 1H), 3.76 (s, 6H), 4.23 (d, J = 5.6 Hz, 2H), 4.62 (td, J = 10.8, 4.3 Hz, 1H), 5.11-5.22 (m, 2H), 5.84-6.00 (m, 1H), 6.32 (t, J = 2.2 Hz, 1H), 6.42 (d, J = 2.2 Hz, 2H) ppm; <sup>13</sup>C{<sup>1</sup>H} NMR (75.5 MHz, CDCl<sub>3</sub>):  $\delta$  16.3, 20.8, 22.0, 23.4, 26.2, 31.4, 34.3, 41.2, 47.1, 53.1, 55.3, 75.8, 98.4, 104.9, 116.7, 134.2, 144.2, 155.0, 160.6 ppm; IR (ATR): 1700 cm<sup>-1</sup>; MS (ESI) m/z (rel intensity): 376.2 (MH<sup>+</sup>, 23), 238.1 (87); HRMS (ESI-TOF): calcd. for C<sub>22</sub>H<sub>34</sub>NO<sub>4</sub>: 376.2488 [MH<sup>+</sup>]; found, 376.2491.

(1R,2S,5R)-2-isopropyl-5-methylcyclohexyl (3,5-dimethoxyphenyl)carbamate (A): Over a solution of commercially available 3,5-dimethoxyaniline (0.67 g, 4.4 mmol) and pyridine (0.69 g, 8.8 mmol) in dry THF (20 mL) under argon atmosphere, (1R)-(-)-menthyl chloroformate (1.1 mL, 4.8 mmol) was added dropwise. The reaction was stirred for 16 h at room temperature and afterwards the solvent was removed under reduced pressure. The crude reaction was dissolved in CH<sub>2</sub>Cl<sub>2</sub> (30 mL) and washed with a 10% aqueous solution of HCl (2 × 15 mL) and with water (15 mL). The combined organic extracts were dried (Na<sub>2</sub>SO<sub>4</sub>) and concentrated in vacuo. The resulting residue was purified by flash column chromatography (silica gel, petroleum ether/AcOEt 9/1) affording the title compound as a solid (1.1 g, 75 %): mp (CH<sub>2</sub>Cl<sub>2</sub>) 89-91 °C;  $[\alpha]_D^{20}$  –118.4 (c 1.15 , CH<sub>2</sub>Cl<sub>2</sub>); <sup>1</sup>H NMR (300 MHz, CDCl<sub>3</sub>):  $\delta$  0.75-0.91 (m, 10H), 0.93-1.13 (m, 2H), 1.24-1.38 (m, 1H), 1.38-1.57 (m, 1H), 1.60-1.70 (m, 2H), 1.88-2.02 (m, 1H), 2.01-2.11 (m, 1H), 3.74 (s, 6H), 4.62 (td, J = 10.8, 4.3 Hz, 1H), 6.16 (t, J = 2.2 Hz, 1H), 6.66 (d, J = 2.2 Hz, 2H), 6.91 (br s, 1H) ppm; <sup>13</sup>C{<sup>1</sup>H} NMR (75.5 MHz, CDCl<sub>3</sub>):  $\delta$  16.4, 20.8, 22.0, 23.5, 26.2, 31.4, 34.2, 41.3, 47.2, 55.3, 75.1, 95.7, 96.7, 140.2, 153.4, 161.1 ppm; IR (ATR): 3357, 1739 cm<sup>-</sup>; MS (ESI) m/z (rel intensity): 358.2 (MNa<sup>+</sup>, 100), 198.1 (18); HRMS (ESI-TOF): calcd. for  $C_{19}H_{29}NO_4Na: 358.1994 [MNa^+]; found, 358.1993.$ 

(1*R*,2*S*,5*R*)-2-IsoprpyI-5-methylcyclohexyI [(*E*)-but-2-en-1-yI](3,5-dimethoxyphenyI)carbamate (1**gb**). Prepared from **A** (0.42 g, 1.3 mmol), NaH (60% in mineral oil) (55.4 mg, 1.4 mmol) and crotyl chloride (0.15 mL, 1.5 mmol). The reaction mixture was stirred at room temperature for 7 h. After work-up and purification by flash column chromatography (silica gel, hexane/AcOEt 9/1) **1gb** was obtained as an oil (0.40 g, 82 %):  $[\alpha]_D^{20}$  –42.9 (c 0.74, CH<sub>2</sub>Cl<sub>2</sub>); <sup>1</sup>H NMR (300 MHz, CDCl<sub>3</sub>):  $\delta$  0.77-0.92 (m, 10H), 0.92-1.09 (m, 2H), 1.24-1.36 (m, 1H), 1.42-1.54 (m, 1H), 1.57-1.66 (m, 2H), 1.67 (d, *J* = 4.0 Hz, 3H), 1.86-1.96 (m, 1H), 2.07-2.15 (m, 1H), 3.77 (s, 6H), 4.09-4.34 (m, 2H), 4.61-4.72 (dt, *J* = 10.8, 4.3 Hz, 1H), 5.49-5.65 (m, 2H), 6.32 (t, *J* = 2.0 Hz, 1H), 6.40 (br s, 2H) ppm; <sup>13</sup>C{<sup>1</sup>H} NMR (75.5 MHz, CDCl<sub>3</sub>):  $\delta$  16.3, 17.7, 20.9, 22.1, 23.4, 26.2, 31.4, 34.3, 41.3, 47.2, 52.5, 55.4, 75.7, 98.4, 105.1, 126.8, 128.2, 144.3, 155.0, 160.5 ppm; IR (ATR): 1695 cm<sup>-1</sup>; MS (ESI) *m/z* (rel intensity): 412.2 (MNa<sup>+</sup>, 100); HRMS (ESI-TOF): calcd. for C<sub>23</sub>H<sub>35</sub>NO<sub>4</sub>Na: 412.2464 [MNa<sup>+</sup>]; found, 412.2455.

(1*R*,2*S*,5*R*)-2-Isoprpyl-5-methylcyclohexyl cinnamyl(3,5-dimethoxyphenyl)carbamate (1gc). Prepared from A (0.21 g, 0.64 mmol), NaH (60% in mineral oil) (28.1 mg, 0.70 mmol) and cinnamyl chloride (0.11 mL, 0.77 mmol). The reaction mixture was stirred at room temperature for 7 h. After work-up and purification by flash column chromatography (silica gel, hexane/AcOEt 9/1) **1gc** was obtained as an oil (0.21 g, 71 %): [α]<sub>D</sub><sup>20</sup> –95.2 (c 1.05, CH<sub>2</sub>Cl<sub>2</sub>); <sup>1</sup>H NMR (300 MHz, CDCl<sub>3</sub>): δ 0.77-0.94 (m, 10H), 0.94-1.15 (m, 2H), 1.26-1.39 (m, 1H), 1.41-1.58 (m, 1H), 1.60-1.75 (m, 2H), 1.88-2.06 (m, 1H), 2.10-2.20 (m, 1H), 3.75 (s, 6H), 4.31-4.49 (m, 2H), 4.61-4.72 (m, 1H), 6.25-6.37 (m, 2H), 6.43-6.54 (m, 3H), 7.19-7.38 (m, 5H) ppm; <sup>13</sup>C { <sup>1</sup>H} NMR (75.5 MHz, CDCl<sub>3</sub>): δ 16.3, 20.8, 22.1, 23.4, 26.3, 31.4, 34.3, 41.3, 47.2, 52.7, 55.4, 75.9, 98.6, 105.0, 125.5, 126.4, 127.6, 128.5, 132.1, 136.8, 144.2, 155.1, 160.7 ppm; IR (ATR): 1695 cm<sup>-1</sup>; MS (ESI) *m/z* (rel intensity): 474.3 (MNa<sup>+</sup>, 77), 314.1 (10); HRMS (ESI-TOF): calcd. for C<sub>28</sub>H<sub>37</sub>NO<sub>4</sub>Na: 474.2620 [MNa<sup>+</sup>]; found, 474.2623.

*N*-allyl-3,5-dimethoxy-*N*-methylaniline (1ea). (Scheme S1c) Over a solution of 3,5-dimethoxy-*N*-methylaniline (0.20 g, 1.22 mmol) in DMSO (5 mL), powder KOH (0.14 g, 2.47 mmol) was added. After 15 min, allyl bromide (0.13 mL, 1.46 mmol) was added dropwise at room temperature and the reaction was heated at 50 °C (heating block with temperature control) for 1 h. Then, water (10 mL) was added and the mixture was extracted with AcOEt (3 × 10 mL). The combined organic extracts were dried (Na<sub>2</sub>SO<sub>4</sub>) and concentrated in vacuo. Flash column chromatography (silica gel, petroleum ether/AcOEt 9/1) afforded 1ea as an oil (0.15 g, 60 %): ¹H NMR (300 MHz, CDCl<sub>3</sub>): δ 2.94 (s, 3H), 3.79 (s, 6H), 3.91 (dt, J = 5.1, 1.6 Hz, 2H), 5.15-5.21 (m, 2H), 5.85 (ddt, J = 17.0, 10.2, 5.1 Hz), 5.93 (s, 3H) ppm;  $^{13}$ C ( $^{1}$ H} NMR (75.5 MHz, CDCl<sub>3</sub>): δ 38.2, 55.2, 55.3, 88.6, 91.8, 116.2, 133.8, 151.4, 161.6 ppm; IR (ATR): 1612 cm<sup>-1</sup>; MS (CI) m/z (rel intensity): 208.1 (MH<sup>+</sup>, 97), 207.1 (100), 176.1 (32); HRMS (CI-TOF): calcd. for C<sub>12</sub>H<sub>18</sub>NO<sub>2</sub>: 208.1338 [MH<sup>+</sup>]; found, 208.1320.

Alkylation reactions. Synthesis of tosylamides 1fa-1fd. General procedure (Scheme S1d). Over a solution of N-(3,5-dimethoxyphenyl)-4-methylbenzenesulfonamide (1 mmol) in dry acetone (20 mL),  $K_2CO_3$  (2.5 mmol) and the corresponding allyl bromide (1.5 mmol) were added under argon atmosphere. The reaction mixture was heated at reflux (heating block) for 16 h and then, it was allowed

to cool down to room temperature. Afterwards, CH<sub>2</sub>Cl<sub>2</sub> (20 mL) was added and the mixture was washed with water (15 mL). The aqueous phase was extracted with CH<sub>2</sub>Cl<sub>2</sub> (2 × 10 mL) and the combined organic extracts were dried (Na<sub>2</sub>SO<sub>4</sub>) and concentrated in vacuo. Flash column chromatography (silica gel, hexane/AcOEt 8/2) afforded the corresponding *N*-allyl-*N*-(3,5-dimethoxyphenyl)-4-methylbenzenesulfonamides **1fa-1fd**.

*N*-allyl-*N*-(3,5-dimethoxyphenyl)-4-methylbenzenesulfonamide (1fa). Prepared from *N*-(3,5-dimethoxyphenyl)-4-methylbenzenesulfonamide (0.40 g, 1.32 mmol), K<sub>2</sub>CO<sub>3</sub> (0.45 g, 3.29 mmol) and allyl bromide (0.17 mL, 1.97 mmol). After work-up and purification by flash column chromatography 1fa was obtained as a solid (0.41 g, 89 %): mp (CH<sub>2</sub>Cl<sub>2</sub>) 82-84 °C; <sup>1</sup>H NMR (300 MHz, CDCl<sub>3</sub>): δ 2.42 (s, 3H), 3.70 (s, 6H), 4.13 (d, J = 6.1 Hz, 2H), 5.00-5.18 (m, 2H), 5.64-5.86 (m, 1H), 6.21 (d, J = 1.8 Hz, 1H), 6.37 (t, J = 1.8 Hz, 1H), 7.26 (d, J = 8.0 Hz, 2H), 7.55 (d, J = 8.0 Hz, 2H) ppm; <sup>13</sup>C{<sup>1</sup>H} NMR (75.5 MHz, CDCl<sub>3</sub>): δ 21.5, 53.6, 55.4, 100.0, 107.0, 118.7, 127.8, 129.4, 132.8, 135.5, 140.9, 143.5, 160.6 ppm; IR (ATR): 1345 cm<sup>-1</sup>, 1155 cm<sup>-1</sup>; MS (ESI) m/z (rel intensity): 370.1 (MNa<sup>+</sup>, 100), 348.1 (MH<sup>+</sup>, 52), 193.1 (57); HRMS (ESI-TOF): calcd. for C<sub>18</sub>H<sub>21</sub>NO<sub>4</sub>SNa: 370.1089 [MNa<sup>+</sup>]; found, 370.1091.

(*E*)-*N*-(but-2-en-1-yl)-*N*-(3,5-dimethoxyphenyl)-4-methylbenzenesulfonamide (1fb). Prepared from *N*-(3,5-dimethoxyphenyl)-4-methylbenzenesulfonamide (0.30 g, 0.98 mmol),  $K_2CO_3$  (0.34 g, 2.45 mmol) and crotyl bromide (0.18 mL, 1.47 mmol). After work-up and purification by flash column chromatography 1fb was obtained as a solid and as a mixture of rotamers in a 83:17 ratio (0.30 g, 83 %): mp (CH<sub>2</sub>Cl<sub>2</sub>) 101-102 °C; ¹H NMR (300 MHz, CDCl<sub>3</sub>): δ 1.59-1.54 (m, 3H, minor rotamer), 1.55-1.59 (m, 3H, major rotamer), 2.41 (s, 3H, both rotamers), 3.70 (s, 6H, both rotamers), 4.02-4.09 (m, 2H, major rotamer), 4.14-4.20 (m, 2H, minor rotamer), 5.30-5.58 (m, 2H, both rotamers), 6.19 (d, J = 2.3 Hz, 2H, major rotamer), 6.21 (d, J = 2.3 Hz, 2H, minor rotamer), 6.36 (t, J = 2.3 Hz, 1H, both rotamers), 7.25 (d, J = 8.3 Hz, 2H, both rotamers), 7.54 (d, J = 8.3 Hz, 2H, both rotamers);  ${}^{13}C\{{}^{1}H\}$  NMR (75.5 MHz, CDCl<sub>3</sub>): δ 12.9 (minor rotamer), 17.7 (major rotamer), 21.5 (both rotamers), 47.4 (minor rotamer), 53.1 (major rotamer), 55.4 (both rotamers), 100.0 (both rotamers), 106.9 (minor rotamer),

107.1 (major rotamer), 124.7 (minor rotamer), 125.5 (major rotamer), 127.8 (major rotamer), 128.4 (minor rotamer), 129.3 (major rotamer), 129.4 (minor rotamer), 130.2 (both rotamers), 135.8 (both rotamers), 141.1 (both rotamers), 143.3 (both rotamers), 160.5 (both rotamers) ppm; IR (ATR): 1285, 1160 cm<sup>-1</sup>; MS (ESI) *m/z* (rel intensity): 384.1 (MNa<sup>+</sup>, 100), 362.1 (MH<sup>+</sup>, 78), 308.1 (24), 207.1 (59); HRMS (ESI-TOF): calcd. for C<sub>19</sub>H<sub>23</sub>NO<sub>4</sub>SNa: 384.1246 [MNa<sup>+</sup>]; found, 384.1241.

*N*-Cinnamyl- *N* -(3,5-dimethoxyphenyl)-4-methylbenzenesulfonamide (1fc). Prepared from *N*-(3,5-dimethoxyphenyl)-4-methylbenzenesulfonamide (0.27 g, 0.87 mmol),  $K_2CO_3$  (0.30 g, 2.16 mmol) and cinnamyl bromide (0.26 g, 1.30 mmol). After work-up and purification by flash column chromatography 1fc was obtained as a solid (0.21 g, 58 %): mp (CH<sub>2</sub>Cl<sub>2</sub>) 123-126 °C; <sup>1</sup>H NMR (300 MHz, CDCl<sub>3</sub>):  $\delta$  2.41 (s, 3H), 3.68 (s, 6H), 4.32 (dd, J = 6.5, 1.0 Hz, 2H), 6.14 (dt, J = 15.8, 6.5 Hz, 1H), 6.28 (d, J = 2.2 Hz, 2H), 6.38 (t, J = 2.2 Hz, 1H), 6.43 (d, J = 15.8 Hz, 1H), 7.17-7.30 (m, 7H), 7.61 (d, J = 8.3 Hz, 2H); <sup>13</sup>C{<sup>1</sup>H} NMR (75.5 MHz, CDCl<sub>3</sub>):  $\delta$  21.6, 53.4, 55.4, 100.1, 107.1, 124.2, 126.5, 127.8, 128.6, 129.5, 133.7, 135.7, 136.4, 141.1, 143.6, 160.7 ppm; IR (ATR): 1345, 1155 cm<sup>-1</sup>; MS (ESI) m/z (rel intensity): 446.1 (MNa<sup>+</sup>, 53), 424.2 (MH<sup>+</sup>,100), 117.1 (89); HRMS (ESI-TOF): calcd. for  $C_{24}H_{25}NNaO_4S$ : 446.1402 [MNa<sup>+</sup>]; found, 446.1397.

(*E*)-*N*-(3,5-dimethoxyphenyl)-4-methyl-*N*-(4-phenylbut-2-en-1-yl) benzene sulfonamide (1fd). Prepared from *N*-(3,5-dimethoxyphenyl)-4-methylbenzenesulfonamide (0.30 g, 0.99 mmol),  $K_2CO_3$  (0.34 g, 2.47 mmol) and (*E*)-(4-bromobut-2-en-1-yl)benzene<sup>30</sup> (0.31 g, 1.48 mmol). After work-up and purification by flash column chromatography 1fd was obtained as an oil (0.40 g, 92 %): <sup>1</sup>H NMR (300 MHz, CDCl<sub>3</sub>): δ 2.41 (s, 3H), 3.26 (d, *J* = 6.6 Hz, 2H), 3.67 (s, 6H), 4.16 (d, *J* = 6.4 Hz, 2H), 5.38-5.71 (m, 2H), 6.24 (d, *J* = 2.3 Hz, 2H), 6.42 (t, *J* = 2.3 Hz, 1H), 6.84-6.99 (m, 2H), 7.10-7.30 (m, 5H), 7.58 (d, *J* = 8.3 Hz, 2H) ppm; <sup>13</sup>C{<sup>1</sup>H} NMR (75.5 MHz, CDCl<sub>3</sub>): δ 21.6, 38.4, 53.0, 55.4, 100.2, 107.3, 126.0, 126.1, 127.8, 128.4, 128.5, 129.5, 134.1, 135.7, 139.7, 140.9, 143.5, 160.7 ppm; IR (ATR): 1360, 1170 cm<sup>-1</sup>; MS (ESI) *m/z* (rel intensity): 438.2 (MH<sup>+</sup>, 100), 308.1 (25), 131.1 (22); HRMS (ESI-TOF): calcd. for  $C_{25}H_{28}NO_4S$ : 438.1739 [MH<sup>+</sup>]; found, 438.1746.

Metathesis reactions. Synthesis of carbamates 1ad-1gl. General procedure (Scheme S2a). Two different procedures were employed depending on the styrene used: In case of a liquid styrene, a solution of allyl(3,5-dimethoxyphenyl)carbamate 1aa or 1ga (1 mmol) and the corresponding styrene (5 mmol) in dry CH<sub>2</sub>Cl<sub>2</sub> (2.3 mL) was added *via cannula* over a solution of 2<sup>nd</sup> Generation Grubbs Catalyst (0.05 mmol) in dry CH<sub>2</sub>Cl<sub>2</sub> (1.1 mL) under argon atmosphere. In case of a solid styrene, a solution of 2<sup>nd</sup> Generation Grubbs Catalyst (0.05 mmol) in dry CH<sub>2</sub>Cl<sub>2</sub> (1.1 mL) was added *via cannula* over a solution of allyl(3,5-dimethoxyphenyl)carbamate 1aa or 1ga (1mmol) and the corresponding styrene (5 mmol) in dry CH<sub>2</sub>Cl<sub>2</sub> (2.3 mL) under argon atmosphere. In both cases, the reaction mixture was stirred at reflux (heating block) for 24 h and the volatile compounds were evaporated *in vacuo*. The obtained residue was purified by flash column chromatography (silica gel, petroleum ether/AcOEt) to obtain the corresponding carbamates 1ad-1gl.

Methyl (*E*)-(3,5-dimethoxyphenyl)[3-(*p*-tolyl)allyl]carbamate (1ad). Prepared from 1aa (0.28 g, 1.13 mmol) and 4-methylstyrene (0.74 mL, 5.65 mmol) in dry CH<sub>2</sub>Cl<sub>2</sub> (2.6 mL) and 2<sup>nd</sup> Generation Grubbs Catalyst (48.0 mg, 0.056 mmol) in dry CH<sub>2</sub>Cl<sub>2</sub> (1.3 mL). Purification by flash column chromatography (silica gel, petroleum ether/AcOEt 8/2) afforded 1ad as a solid (0.27 g, 70 %): mp (CH<sub>2</sub>Cl<sub>2</sub>) 93-95 °C; <sup>1</sup>H NMR (300 MHz, CDCl<sub>3</sub>): δ 2.34 (s, 3H), 3.74 (s, 3H), 3.76 (s, 6H), 4.38 (d, J = 6.3 Hz, 2H), 6.26 (dt, J = 15.9, 6.3 Hz, 1H), 6.37 (t, J = 2.2 Hz, 1H), 6.40-6.50 (m, 3H), 7.11 (d, J = 8.0 Hz, 2H), 7.26 (d, J = 8.0 Hz, 2H) ppm; <sup>13</sup>C{<sup>1</sup>H} NMR (75.5 MHz, CDCl<sub>3</sub>): δ 21.2, 53.0, 55.4, 98.8, 106.5, 124.0, 126.4, 129.2, 132.5, 133.9, 137.5, 143.7, 155.8, 160.8 ppm; IR (ATR): 1690 cm<sup>-1</sup>; MS (ESI) m/z (rel intensity): 343.2 342.2 (MH<sup>+</sup>, 100), 224.1 (7); HRMS (ESI-TOF): calcd. for C<sub>20</sub>H<sub>24</sub>NO<sub>4</sub>: 342.1705 [MH<sup>+</sup>1: found, 342.1711.

Methyl (*E*)-(3,5-dimethoxyphenyl)[3-(*m*-tolyl)allyl]carbamate (1ae). Prepared from 1aa (0.37 g, 1.49 mmol) and 3-methylstyrene (0.99 mL, 7.44 mmol) in dry CH<sub>2</sub>Cl<sub>2</sub> (3.4 mL) and 2<sup>nd</sup> Generation Grubbs Catalyst (63.2 mg, 0.074 mmol) in dry CH<sub>2</sub>Cl<sub>2</sub> (1.7 mL). Purification by flash column chromatography (silica gel, petroleum ether/AcOEt 8/2) afforded 1ae as an oil (0.31 g, 61 %): <sup>1</sup>H NMR (300 MHz, CDCl<sub>3</sub>): δ 2.36 (s, 3H), 3.75 (s, 3H), 3.76 (s, 6H), 4.39 (d, J = 6.1 Hz, 2H), 6.22-6.50 (m,

5H), 6.99-7.29 (m, 4H) ppm;  ${}^{13}$ C{ ${}^{1}$ H} NMR (75.5 MHz, CDCl<sub>3</sub>):  $\delta$  21.4, 53.0, 55.4, 98.8, 106.4, 123.6, 124.8, 127.1, 128.4, 132.7, 136.6, 138.1, 143.7, 155.8, 160.8 ppm; IR (ATR): 1702 cm<sup>-1</sup>; MS (ESI) m/z (rel intensity): 342.2 (MH<sup>+</sup>, 100), 224.1 (12); HRMS (ESI-TOF): calcd. for C<sub>20</sub>H<sub>24</sub>NO<sub>4</sub>: 342.1705 [MH<sup>+</sup>]; found, 342.1714.

Methyl (*E*)-(3,5-dimethoxyphenyl)[3-(*o*-tolyl)allyl]carbamate (1af). Prepared from 1aa (0.34 g, 1.36 mmol) and 2-methylstyrene (0.91 mL, 6.78 mmol) in dry CH<sub>2</sub>Cl<sub>2</sub> (3.1 mL) and 2<sup>nd</sup> Generation Grubbs Catalyst (57.5 mg, 0.068 mmol) in dry CH<sub>2</sub>Cl<sub>2</sub> (1.5 mL). Purification by flash column chromatography (silica gel, petroleum ether/AcOEt 8/2) afforded 1af as an oil (0.35 g, 75 %): <sup>1</sup>H NMR (300 MHz, CDCl<sub>3</sub>): δ 2.28 (s, 3H), 3.74 (s, 3H), 3.77 (s, 6H), 4.41 (dd, J = 6.4, 1.4 Hz, 2H), 6.15 (dt, J = 15.7, 6.4 Hz, 2H), 6.38 (t, J = 2.3 Hz, 1H), 6.43 (d, J = 2.3 Hz, 2H), 6.68 (d, J = 15.7 Hz, 1H), 7.10-7.19 (m, 3H), 7.37-7.43 (m, 1H); <sup>13</sup>C{<sup>1</sup>H} NMR (75.5 MHz, CDCl<sub>3</sub>): δ 19.7, 53.0, 55.4, 98.8, 106.5, 125.9, 126.1, 126.4, 127.5, 130.2, 130.8, 135.4, 136.0, 143.6, 155.8, 160.8 ppm; IR (ATR): 1702 cm<sup>-1</sup>; MS (ESI) m/z (rel intensity): 342.2 (MH<sup>+</sup>, 100), 224.1 (13); HRMS (ESI-TOF): calcd. for C<sub>20</sub>H<sub>24</sub>NO<sub>4</sub>: 342.1705 [MH<sup>+</sup>]; found, 342.1712.

Methyl (*E*)-(3,5-dimethoxyphenyl)[3-(3-methoxyphenyl)allyl]carbamate (1ah). Prepared from 1aa (0.13 g, 0.50 mmol) and 3-vinylanisole (0.35 mL, 2.52 mmol) in dry CH<sub>2</sub>Cl<sub>2</sub> (1.1 mL) and 2<sup>nd</sup> Generation Grubbs Catalyst (21.4 mg, 0.025 mmol) in dry CH<sub>2</sub>Cl<sub>2</sub> (0.6 mL). Purification by flash column chromatography (silica gel, petroleum ether/AcOEt 8/2) afforded 1ah as an oil (0.11 g, 61 %):  $^{1}$ H NMR (300 MHz, CDCl<sub>3</sub>):  $\delta$  3.73 (s, 3H), 3.75 (s, 6H), 3.80 (s, 3H), 4.38 (d, J = 5.9 Hz, 2H), 6.21-6.53 (m, 5H), 6.76-6.82 (m, 1H), 6.87-6.91 (m, 1H), 6.92-6.98 (m, 1H), 7.17-7.27 (m, 1H) ppm;  $^{13}$ C{ $^{1}$ H} NMR (75.5 MHz, CDCl<sub>3</sub>):  $\delta$  52.9, 53.0, 55.2, 55.4, 98.8, 106.4, 111.8, 113.3, 119.1, 125.4, 129.5, 132.5, 138.2, 143.7, 155.8, 159.8, 160.8 ppm; IR (ATR): 1706 cm<sup>-1</sup>; MS (ESI) m/z (rel intensity): 358.2 (MH<sup>+</sup>, 100), 224.1 (15); HRMS (ESI-TOF): calcd. for C<sub>20</sub>H<sub>24</sub>NO<sub>5</sub>: 358.1654 [MH<sup>+</sup>]; found, 358.1664.

Methyl (E)-[3-([1,1'-biphenyl]-4-yl)allyl](3,5-dimethoxyphenyl)carbamate (1ai). Prepared from 1aa (0.35 g, 1.41 mmol) and 4-vinylbiphenyl (1.27 mL, 7.05 mmol) in dry CH<sub>2</sub>Cl<sub>2</sub> (3.2 mL) and 2<sup>nd</sup>

Generation Grubbs Catalyst (59.8 mg, 0.070 mmol) in dry  $CH_2Cl_2$  (1.6 mL). Purification by flash column chromatography (silica gel, petroleum ether/AcOEt 8/2) afforded **1ai** as a solid (0.23 g, 40 %): mp ( $CH_2Cl_2$ ) 122-125 °C; <sup>1</sup>H NMR (300 MHz,  $CDCl_3$ ):  $\delta$  3.76 (s, 3H), 3.77 (s, 6H), 4.42 (dd, J = 6.2, 0.9 Hz, 2H), 6.28-6.58 (m, 5H), 7.30-7.38 (m, 1H), 7.40-7.48 (m, 4H), 7.53-7.63 (m, 4H) ppm; <sup>13</sup>C{<sup>1</sup>H} NMR (75.5 MHz,  $CDCl_3$ ):  $\delta$  53.0, 55.4, 98.8, 106.5, 125.2, 126.9, 127.0, 127.2, 127.3, 128.8, 132.2, 135.7, 140.4, 140.6, 143.7, 155.9, 160.8 ppm; IR (ATR): 1706 cm<sup>-1</sup>; MS (ESI) m/z (rel intensity): 404.2 (MH<sup>+</sup>, 100), 193.1 (8); HRMS (ESI-TOF): calcd. for  $C_{25}H_{26}NO_4$ : 404.1862 [MH<sup>+</sup>]; found, 404.1859.

Methyl (*E*)-{3-[4-(*tert*-butyl)phenyl]allyl}(3,5-dimethoxyphenyl)carbamate (1aj). Prepared from 1aa (0.25 g, 1.01 mmol) and 4-*tert*-butylstyrene (0.92 mL, 5.03 mmol) in dry CH<sub>2</sub>Cl<sub>2</sub> (2.3 mL) and 2<sup>nd</sup> Generation Grubbs Catalyst (42.6 mg, 0.050 mmol) in dry CH<sub>2</sub>Cl<sub>2</sub> (1.1 mL). Purification by flash column chromatography (silica gel, petroleum ether/AcOEt 9/1) afforded 1aj as a solid (0.26 g, 67 %): mp(CH<sub>2</sub>Cl<sub>2</sub>) 108-111 °C; ¹H NMR (300 MHz, CDCl<sub>3</sub>): δ 1.31 (s, 9H), 3.73 (s, 3H), 3.76 (s, 6H), 4.37 (d, J = 5.9 Hz, 2H), 6.15-6.57 (m, 5H), 7.20-7.39 (m, 4H) ppm;  $^{13}$ C{ $^{1}$ H} NMR (75.5 MHz, CDCl<sub>3</sub>): δ 31.3, 34.4, 53.0, 55.4, 98.7, 106.4, 124.2, 125.5, 126.2, 132.4, 133.9, 143.7, 150.8, 155.8, 160.8 ppm; IR (ATR): 1706 cm<sup>-1</sup>; MS (ESI) m/z (rel intensity): 384.2 (MH<sup>+</sup>, 86), 173.1 (20); HRMS (ESI-TOF): calcd. for C<sub>23</sub>H<sub>30</sub>NO<sub>4</sub>: 384.2175 [MH<sup>+</sup>]; found, 384.2183.

Methyl (*E*)-(3,5-dimethoxyphenyl)[3-(4-fluorophenyl)allyl]carbamate (1ak). Prepared from 1aa (0.31 g, 1.25 mmol) and 4-fluorostyrene (0.74 mL, 6.23 mmol) in dry CH<sub>2</sub>Cl<sub>2</sub> (2.8 mL) and 2<sup>nd</sup> Generation Grubbs Catalyst (52.9 mg, 0.062 mmol) in dry CH<sub>2</sub>Cl<sub>2</sub> (1.4 mL). Purification by flash column chromatography (silica gel, petroleum ether/AcOEt 8/2) afforded 1ak as a solid (0.24 g, 56 %): mp (CH<sub>2</sub>Cl<sub>2</sub>) 90-91 °C; <sup>1</sup>H NMR (300 MHz, CDCl<sub>3</sub>): δ 3.73 (s, 3H), 3.75 (s, 6H), 4.36 (dd, J = 6.3, 1.1 Hz, 2H), 6.21 (dt, J = 15.8, 6.3 Hz, 1H), 6.37 (t, J = 2.2 Hz, 1H), 6.39-6.49 (m, 3H), 6.93-7.02 (m, 2H), 7.27-7.34 (m, 2H) ppm; <sup>13</sup>C{<sup>1</sup>H} NMR (75.5 MHz, CDCl<sub>3</sub>): δ 52.9, 53.0, 55.4, 98.7, 105.5, 115.4 (d, J = 21.6 Hz), 124.8 (d, J = 2.0 Hz), 128.0 (d, J = 8.7 Hz), 131.4, 132.9 (d, J = 3.8 Hz), 143.7, 155.8, 160.8, 162.3 (d, J = 247.4 Hz) ppm; IR (ATR): 1695 cm<sup>-1</sup>; MS (ESI) m/z (rel intensity): 346.1 (MH<sup>+</sup>, 100), 224.1 (12); HRMS (ESI-TOF): calcd. for C<sub>19</sub>H<sub>21</sub>FNO<sub>4</sub>: 346.1455 [MH<sup>+</sup>]; found: 346.1453.

Methyl (*E*)-(3,5-dimethoxyphenyl)[3-(naphthalen-1-yl)allyl]carbamate (1al). Prepared from 1aa (0.30 g, 1.21 mmol) and 1-vinylnaphthalene (0.90 mL, 6.06 mmol) in dry CH<sub>2</sub>Cl<sub>2</sub> (2.8 mL) and 2<sup>nd</sup> Generation Grubbs Catalyst (51.4 mg, 0.061 mmol) in dry CH<sub>2</sub>Cl<sub>2</sub> (1.4 mL). Purification by flash column chromatography (silica gel, petroleum ether/AcOEt 8/2) afforded 1al as an oil (0.32 g, 70 %):  $^{1}$ H NMR (300 MHz, CDCl<sub>3</sub>):  $\delta$  3.78 (s, 3H), 3.80 (s, 6H), 4.55 (d, J = 6.4 Hz, 2H), 6.35 (dt, J = 15.9, 6.6 Hz, 1H), 6.45 (t, J = 2.0 Hz, 1H), 6.54 (d, J = 2.0 Hz, 2H), 7.26 (d, J = 15.9 Hz, 1H), 7.42-7.46 (m, 1H), 7.46-7.54 (m, 2H), 7.56-7.61 (m, 1H), 7.76-7.82 (m, 1H), 7.83-7.89 (m, 1H), 7.96-8.05 (m, 1H) ppm;  $^{13}$ C{ $^{1}$ H} NMR (75.5 MHz, CDCl<sub>3</sub>):  $\delta$  53.1, 55.5, 99.0, 105.7, 123.9, 124.1, 125.7, 125.9, 126.1, 128.1, 128.3, 128.6, 130.4, 131.2, 133.6, 134.6, 143.7, 155.9, 161.0 ppm; IR (ATR): 1702 cm<sup>-1</sup>; MS (ESI) m/z (rel intensity): 400.2 (MNa<sup>+</sup>, 100), 378.2 (MH<sup>+</sup>, 94), 224.1 (70), 167.1 (65); HRMS (ESITOF): calcd. for C<sub>23</sub>H<sub>24</sub>NO<sub>4</sub>: 378.1705 [MH<sup>+</sup>]; found, 378.1703.

(1*R*,2*S*,5*R*)-2-Isopropyl-5-methylcyclohexyl (3,5-dimethoxyphenyl) [(*E*)-3-(naphthalene-1-yl) allyl]carbamate (1gl). Prepared from 1ga (0.28 g, 0.74 mmol) and 1-vinylnaphthalene (0.55 mL, 3.71 mmol) in dry CH<sub>2</sub>Cl<sub>2</sub> (1.7 mL) and 2<sup>nd</sup> Generation Grubbs Catalyst (31.5 mg, 0.037 mmol) in dry CH<sub>2</sub>Cl<sub>2</sub> (0.84 mL). Purification by flash column chromatography (silica gel, petroleum ether/AcOEt 9/1) afforded 1gl as an oil (0.23 g, 62 %):  $[\alpha]_D^{20} = -114.2$  (c 0.53, CH<sub>2</sub>Cl<sub>2</sub>); <sup>1</sup>H NMR (300 MHz, CDCl<sub>3</sub>):  $\delta$  0.78-0.93 (m, 10H), 0.96-1.16 (m, 2H), 1.29-1.40 (m, 1H), 1.42-1.55 (m, 1H), 1.61-1.74 (m, 2H), 1.89-2.04 (m, 1H), 2.11-2.23 (m, 1H), 3.77 (s, 6H), 4.52 (dd, J = 6.1, 1.2 Hz, 2H), 4.69 (td, J = 10.8, 4.3 Hz, 1H), 6.19-6.58 (m, 4H), 7.23 (d, J = 15.7 Hz, 1H), 7.41-7.62 (m, 4H), 7.74-7.92 (m, 2H), 7.97-8.07 (m, 1H) ppm; <sup>13</sup>C{<sup>1</sup>H} NMR (75.5 MHz, CDCl<sub>3</sub>):  $\delta$  16.4, 20.8, 22.1, 23.4, 26.3, 31.4, 34.3, 41.3, 47.2, 52.8, 55.4, 76.0, 98.8, 105.2, 123.9, 124.0, 125.6, 125.8, 126.0, 127.9, 128.5, 128.7, 129.8, 131.2, 133.6, 134.7, 144.1, 155.1, 161.7 ppm; IR (ATR): 1700 cm<sup>-1</sup>; MS (ESI) *m/z* (rel intensity): 502.3 (MH<sup>+</sup>, 36), 364.2 (100); HRMS (ESI-TOF): calcd. for C<sub>32</sub>H<sub>40</sub>NO<sub>4</sub>: 502.2957 [MH<sup>+</sup>]; found, 502.2961.

Metathesis reactions. Synthesis of esters 1am-1bm. General procedure (Scheme S2b). To a solution of the corresponding carbamate 1aa-1ba (1 mmol) and acrylate (20 mmol) in dry CH<sub>2</sub>Cl<sub>2</sub> (28.9 mL), a solution of 2<sup>nd</sup> Generation Grubbs Catalyst (0.05 mmol) in dry CH<sub>2</sub>Cl<sub>2</sub> (8.1 mL) was added *via* 

cannula, under argon atmosphere. The reaction mixture was stirred at reflux (heating block) for 7 h and it was allowed to cool down to room temperature. Afterwards, the solvent was evaporated *in vacuo* and purification by flash column chromatography (silica gel, petroleum ether/AcOEt) afforded the corresponding esters **1am-1bm**.

Methyl (*E*)-4-[(3,5-dimethoxyphenyl)(methoxycarbonyl)amino]but-2-enoate (1am). Prepared from 1aa (0.24 g, 0.95 mmol) and methyl acrylate (1.7 mL, 18.9 mmol) in dry CH<sub>2</sub>Cl<sub>2</sub> (27.3 mL) and 2<sup>nd</sup> Generation Grubbs Catalyst (40.2 mg, 0.047 mmol) in dry CH<sub>2</sub>Cl<sub>2</sub> (7.6 mL). After purification by flash column chromatography (silica gel, petroleum ether/AcOEt 8/2) 1am was obtained as an oil (0.27 g, 91 %): <sup>1</sup>H NMR (300 MHz, CDCl<sub>3</sub>): δ 3.67 (s, 3H), 3.68 (s, 3H), 3.71 (s, 6H), 4.33 (dd, J = 5.5, 1.7 Hz, 2H), 5.90 (dt, J = 15.7, 1.7 Hz, 1H), 6.26-6.38 (m, 3H), 6.92 (dt, J = 15.7, 5.5 Hz, 1H) ppm;  $^{13}$ C{ $^{1}$ H} NMR (75.5 MHz, CDCl<sub>3</sub>): δ 51.5, 51.6, 53.1, 55.3, 98.7, 105.0, 122.2, 143.3, 143.4, 155.5, 160.9, 166.3 ppm; IR (ATR): 1710 cm<sup>-1</sup>; MS (ESI) m/z (rel intensity): 310.1 (MH<sup>+</sup>, 100), 278.1 (23); HRMS (ESI-TOF): calcd. for C<sub>15</sub>H<sub>20</sub>NO<sub>6</sub>: 310.1291 [MH<sup>+</sup>]; found, 310.1300.

Ethyl (*E*)-4-[(3,5-dimethoxyphenyl)(methoxycarbonyl)amino]but-2-enoate (1an). Prepared from 1aa (0.26 g, 1.04 mmol) and ethyl acrylate (2.3 mL, 20.8 mmol) in dry CH<sub>2</sub>Cl<sub>2</sub> (30.1 mL) and 2<sup>nd</sup> Generation Grubbs Catalyst (44.2 mg, 0.052 mmol) in dry CH<sub>2</sub>Cl<sub>2</sub> (8.4 mL). After purification by flash column chromatography (silica gel, petroleum ether/AcOEt 8/2) 1an was obtained as an oil (0.33 g, 99 %): <sup>1</sup>H NMR (300 MHz, CDCl<sub>3</sub>): δ 1.26 (t, J = 7.1 Hz, 3H), 3.70 (s, 3H), 3.75 (s, 6H), 4.16 (q, J = 7.1 Hz, 2H), 4.36 (dd, J = 5.5, 1.7 Hz, 2H), 5.92 (dt, J = 15.7, 1.7 Hz, 1H), 6.28-6.41 (m, 3H), 6.92 (dt, J = 15.7, 5.5 Hz, 1H) ppm; <sup>13</sup>C{<sup>1</sup>H} NMR (75.5 MHz, CDCl<sub>3</sub>): δ 14.2, 51.6, 53.2, 55.4, 60.5, 98.7, 106.0, 122.6, 143.2, 143.4, 155.6, 160.9, 165.9 ppm; IR (ATR): 1710 cm<sup>-1</sup>; MS (ESI) m/z (rel intensity): 324.1 (MH+, 100), 278.1 (9); HRMS (ESI-TOF): calcd. for C<sub>16</sub>H<sub>22</sub>NO<sub>6</sub>: 324.1447 [MH+]; found: 324.1454.

**Butyl** (*E*)-4-[(3,5-dimethoxyphenyl)(methoxycarbonyl)amino]but-2-enoate (1ao). Prepared from 1aa (0.31 g, 1.25 mmol) and *n*-butyl acrylate (3.6 mL, 24.9 mmol) in dry CH<sub>2</sub>Cl<sub>2</sub> (36.0 mL) and 2<sup>nd</sup> Generation Grubbs Catalyst (52.9 mg, 0.062 mmol) in dry CH<sub>2</sub>Cl<sub>2</sub> (10.0 mL). After purification by flash column chromatography (silica gel, petroleum ether/AcOEt 8/2) 1ao was obtained as an oil (0.40 g, 91

%):  ${}^{1}$ H NMR (300 MHz, CDCl<sub>3</sub>):  $\delta$  0.88 (t, J = 7.3 Hz, 3H), 1.25-1.45 (m, 2H), 1.53-1.68 (m, 2H), 3.67 (s, 3H), 3.71 (s, 6H), 4.08 (t, J = 6.7 Hz, 2H), 4.33 (dd, J = 5.4, 1.4 Hz, 2H), 5.89 (d, J = 15.7 Hz, 1H), 6.26-6.36 (m, 3H), 6.90 (dt, J = 15.7, 5.4 Hz, 1H) ppm;  ${}^{13}$ C{ ${}^{1}$ H} NMR (75.5 MHz, CDCl<sub>3</sub>):  $\delta$  13.7, 19.1, 30.6, 51.6, 53.1, 55.3, 64.3, 98.7, 105.1, 122.6, 143.2 (C<sub>1</sub>), 143.4, 155.6, 160.9, 166.0 ppm; IR (ATR): 1710 cm<sup>-1</sup>; MS (ESI) m/z (rel intensity): 352.2 (MH<sup>+</sup>, 100), 278.1 (5); HRMS (ESI-TOF): calcd. for C<sub>18</sub>H<sub>26</sub>NO<sub>6</sub>: 352.1760 [MH<sup>+</sup>]; found: 352.1761.

tert-Butyl (E)-4-[(3,5-dimethoxyphenyl)(methoxycarbonyl)amino]but-2-enoate (1ap). Prepared from 1aa (0.23 g, 0.91 mmol) and tert-butyl acrylate (2.7 mL, 18.3 mmol) in dry CH<sub>2</sub>Cl<sub>2</sub> (26.4 mL) and 2<sup>nd</sup> Generation Grubbs Catalyst (38.8 mg, 0.046 mmol) in dry CH<sub>2</sub>Cl<sub>2</sub> (7.4 mL). After purification by flash column chromatography (silica gel, petroleum ether/AcOEt 9/1) 1ap was obtained (0.31 g, 99%) as an oil: <sup>1</sup>H NMR (300 MHz, CDCl<sub>3</sub>): δ 1.44 (s, 9H), 3.68 (s, 3H), 3.73 (s, 6H), 4.32 (dd, J = 5.5, 1.7 Hz, 2H), 5.82 (dt, J = 15.7, 1.7 Hz, 1H), 6.28-6.38 (m, 3H), 6.81 (dt, J = 15.7, 5.5 Hz, 1H) ppm;  $^{13}$ C{ $^{1}$ H} NMR (75.5 MHz, CDCl<sub>3</sub>): δ 28.0, 51.5, 53.1, 55.3, 80.5, 98.7, 105.0, 124.3, 141.9, 143.5, 155.6, 160.8, 165.2 ppm; IR (ATR): 1702 cm<sup>-1</sup>; MS (ESI) m/z (rel intensity): 352.2 (MH<sup>+</sup>, 11), 296.1 (100); HRMS (ESI-TOF): calcd. for C<sub>18</sub>H<sub>26</sub>NO<sub>6</sub>: 352.1760 [MH<sup>+</sup>]; found, 352.1760.

Benzyl (*E*)-4-[(3,5-dimethoxyphenyl)(methoxycarbonyl)amino]but-2-enoate (1aq). Prepared from 1aa (0.20 g, 0.81 mmol) and benzyl acrylate (2.4 mL, 16.2 mmol) in dry CH<sub>2</sub>Cl<sub>2</sub> (23.4 mL) and 2<sup>nd</sup> Generation Grubbs Catalyst (34.4 mg, 0.041 mmol) in dry CH<sub>2</sub>Cl<sub>2</sub> (6.5 mL). After purification by flash column chromatography (silica gel, petroleum ether/AcOEt 8/2) 1aq was obtained as an oil (0.31 g, 99%): <sup>1</sup>H NMR (300 MHz, CDCl<sub>3</sub>): δ 3.69 (s, 3H), 3.71 (s, 6H), 4.37 (d, J = 4.1 Hz, 2H), 5.15 (s, 2H,), 5.99 (d, J = 15.7 Hz, 1H), 6.35 (br s, 1H), 6.38 (br s, 2H), 6.91-7.08 (m, 1H), 7.20-7.37 (m, 5H) ppm;  $^{13}$ C{ $^{1}$ H} NMR (75.5 MHz, CDCl<sub>3</sub>): δ 51.6, 53.1, 55.3, 66.3, 98.8, 105.1, 122.3, 128.2, 128.5, 135.9, 143.4, 144.0, 155.6, 160.9, 165.7 ppm; IR (ATR): 1710 cm<sup>-1</sup>; MS (ESI) m/z (rel intensity): 408.1 (MNa<sup>+</sup>, 100), 386.2 (MH<sup>+</sup>, 60), 354.1 (37), 3; HRMS (ESI-TOF): calcd. for C<sub>21</sub>H<sub>23</sub>NO<sub>6</sub>Na: 408.1423 [MNa<sup>+</sup>]: found, 408.1420.

Page 34 of 58

Methyl (*E*)-4-[(*tert*-butoxycarbonyl)(3,5-dimethoxyphenyl)amino]but-2-enoate (1bm). Prepared from 1ba (0.26 g, 0.88 mmol) and methyl acrylate (1.6 mL, 17.5 mmol) in dry CH<sub>2</sub>Cl<sub>2</sub> (25.3 mL) and 2<sup>nd</sup> Generation Grubbs Catalyst (37.2 mg, 0.044 mmol) in dry CH<sub>2</sub>Cl<sub>2</sub> (7.1 mL). After purification by flash column chromatography (silica gel, petroleum ether/AcOEt 8/2) 1bm was obtained as an oil (0.26 g, 86 %): <sup>1</sup>H NMR (300 MHz, CDCl<sub>3</sub>): δ 1.44 (s, 9H), 3.72 (s, 3H), 3.75 (s, 6H), 4.34 (dd, J = 5.2, 1.8 Hz, 2H), 5.93 (dt, J = 15.7, 1.8 Hz, 1H), 6.30 (t, J = 2.2 Hz, 1H), 6.36 (d, J = 2.2 Hz, 2H), 6.97 (dt, J = 15.7, 5.2 Hz, 1H) ppm; <sup>13</sup>C{<sup>1</sup>H} NMR (75.5 MHz, CDCl<sub>3</sub>): δ 28.3, 51.3, 51.6, 55.4, 81.0, 98.1, 104.7, 121.7, 144.1, 144.4, 154.0, 160.7, 166.5 ppm; IR (ATR): 1699 cm<sup>-1</sup>; MS (ESI) m/z (rel intensity): 374.2 (MNa<sup>+</sup>, 54), 352.2 (MH<sup>+</sup>, 2), 252.1 (100); HRMS (ESI-TOF): calcd. for C<sub>18</sub>H<sub>25</sub>NO<sub>6</sub>Na: 374.1580 [MNa<sup>+</sup>]; found, 374.1584.

Reductive amination and protection. Synthesis of Methyl (E)-(3,5-dimethoxyphenyl)[3-(4methoxyphenyl)allyl]carbamate (1ag) (Scheme S3). Over a solution of commercially available 3,5dimethoxyaniline (0.53 g, 3.47 mmol) in dry Et<sub>2</sub>O (17 mL) trans-p-methoxycinnamaldehyde (0.56 g, 3.47 mmol) and anhydrous MgSO<sub>4</sub> (4 g) were added under argon atmosphere. The reaction mixture was stirred at room temperature for 16 h, it was filtered and the solvent was evaporated in vacuo. The crude imine was dissolved in dry MeOH (23 mL) and NaBH<sub>4</sub> (0.39 g, 10.4 mmol) was added portionwise under argon atmosphere. The reaction mixture was allowed to warm up to room temperature and stirred for 3.5 h. Afterwards, a 1 M NaOH agueous solution (15 mL) was added to guench the reaction and it was diluted with water (20 mL). The mixture was extracted with AcOEt (3 × 15 mL), the combined organic extracts were dried (Na<sub>2</sub>SO<sub>4</sub>) and the solvent was evaporated in vacuo. Flash column chromatography (silica gel, hexane/AcOEt 7/3) afforded **1hg** as an oil (0.64 g, 62 %): <sup>1</sup>H NMR (300 MHz, CDCl<sub>3</sub>):  $\delta$  3.77 (s, 6H), 3.81 (s, 3H), 3.84-3.96 (m, 3H), 5.88 (d, J = 2.1 Hz, 2H), 5.93 (t, J = 2.1Hz, 1H), 6.18 (dt, J = 15.8, 5.7 Hz, 1H), 6.57 (d, J = 15.8 Hz, 1H), 6.87 (d, J = 8.8 Hz, 2H), 7.32 (d, J8.8 Hz, 2H) ppm;  ${}^{13}C{}^{1}H}$  NMR (75.5 MHz, CDCl<sub>3</sub>):  $\delta$  46.3, 55.2, 55.3, 89.9, 91.9, 114.0, 124.6, 127.5, 129.7, 131.2, 150.1, 159.2, 161.8 ppm; IR (ATR):  $3408 \text{ cm}^{-1}$ ; MS (ESI) m/z (rel intensity):  $300.2 \text{ (MH}^+$ , 37), 298.1 (44), 148.1 (7), 147.1 (100); HRMS (ESI-TOF): calcd. for C<sub>18</sub>H<sub>22</sub>NO<sub>3</sub>: 300.1600 [MH<sup>+</sup>];

found, 300.1600. Over a solution of **1hg** (0.51 g, 1.71 mmol) and freshly distilled pyridine (0.27 mL, 3.41 mmol) in dry THF (20 mL), methyl chloroformate (0.16 mL, 2.05 mmol) was added dropwise. The reaction mixture was stirred at room temperature for 16 h and afterwards, the solvent was evaporated under reduced pressure. The crude reaction was dissolved in CH<sub>2</sub>Cl<sub>2</sub> (30 mL) and washed with a 10% aqueous solution of HCl (2 × 15 mL) and with water (15 mL). The combined organic extracts were dried (Na<sub>2</sub>SO<sub>4</sub>) and concentrated *in vacuo*. Flash column chromatography (silica gel, hexane/AcOEt 7/3) afforded **1ag** as an oil (0.54 g, 89 %): <sup>1</sup>H NMR (300 MHz, CDCl<sub>3</sub>):  $\delta$  3.72 (s, 3H), 3.74 (s, 6H), 3.77 (s, 3H), 4.32 (d, J = 6.4 Hz, 2H), 6.16 (dt, J = 15.8, 6.4 Hz, 1H), 6.33-6.48 (m, 4H), 6.83 (d, J = 8.7 Hz, 2H) ppm; <sup>13</sup>C{<sup>1</sup>H} NMR (75.5 MHz, CDCl<sub>3</sub>):  $\delta$  52.9, 53.0, 55.2, 55.4, 98.8, 106.5, 114.0, 122.8, 127.6, 129.5, 132.1, 143.8, 155.8, 159.3, 160.8 ppm; IR (ATR): 1695 cm<sup>-1</sup>; MS (ESI) m/z (rel intensity): 380.1 (MNa<sup>+</sup>, 100), 358.2 (MH<sup>+</sup>, 60), 224.1 (30), 147.1 (66); HRMS (ESI-TOF): calcd. for C<sub>20</sub>H<sub>23</sub>NO<sub>5</sub>Na: 380.1474 [MNa<sup>+</sup>]; found, 380.1473

**5,7-dimethoxyquinoline (2).** Over a solution of **1aa** (0.10 g, 0.41 mmol) in AcOH (1.7 mL), PhCO<sub>3</sub>'Bu (0.10 mL, 0.49 mmol), Cu(OAc)<sub>2</sub> (3.8 mg, 0.021 mmol), *p*-TsOH (79.5 mg, 0.41 mmol) and PdCl<sub>2</sub>(CH<sub>3</sub>CN)<sub>2</sub> (5.4 mg, 0.021 mmol) were added. The mixture was stirred at room temperature for 24 h, and then the solvent was removed under vacuum. The residue was dissolved in AcOEt (5 mL) and it was washed with a 2M aqueous solution of Na<sub>2</sub>CO<sub>3</sub> (2 × 10 mL) and brine (2 × 10 mL). The aqueous phase was re-extracted with AcOEt (10 mL) and the combined organic extracts were dried (Na<sub>2</sub>SO<sub>4</sub>) and concentrated *in vacuo*. Flash column chromatography (silica gel, hexane/AcOEt 5/5) afforded **2** as an oil (24.5 mg, 31%), whose data are coincidental to those reported:<sup>31</sup> <sup>1</sup>H NMR (300 MHz, CDCl<sub>3</sub>):  $\delta$  3.94 (s, 3H), 3.96 (s, 3H), 6.51 (d, J = 1.7 Hz, 1H), 7.02 (d, J = 1.7 Hz, 1H), 7.22 (dd, J = 8.3, 4.3 Hz, 1H), 8.43 (d, J = 8.3 Hz, 1H), 8.79 (d, J = 4.3 Hz, 1H) ppm; <sup>13</sup>C{<sup>1</sup>H} NMR (75.5 MHz, CDCl<sub>3</sub>):  $\delta$  55.6, 55.8, 98.1, 99.6, 116.8, 118.1, 130.6, 150.4, 150.9, 155.9, 161.2 ppm; IR (ATR): 1627 cm<sup>-1</sup>; MS (EI) m/z (rel intensity): 189.1 (M<sup>+</sup>, 100), 160 (17), 146 (15); HRMS (CI-TOF): calcd. for C<sub>11</sub>H<sub>12</sub>NO<sub>2</sub>: 190.0868 [MH<sup>+</sup>]; found: 190.0868.

Synthesis of 1,2-dihydroquinolines 3. General procedure. To a solution of the corresponding N-ptotected aniline 1 (1 mmol) in 1,4-dioxane (66.7 mL), p-TsOH (1 mmol), BQ (1 mmol) and  $PdCl_2(CH_3CN)_2$  (0.05 or 0.1 mmol) were added and the reaction mixture was stirred at room temperature or 70 °C (heating block with temperature control) for 1-16 h. Afterwards, water was added to quench the reaction and it was extracted with  $CH_2Cl_2$  (3 × 10 mL). The combined organic extracts were washed with brine (10 mL) and dried (Na<sub>2</sub>SO<sub>4</sub>). The solvent was evaporated *in vacuo* and the residue was purified by flash column chromatography (silica gel, petroleum ether/AcOEt) affording the corresponding 1,2-dihydroquinolines 3.

Methyl 5,7-dimethoxyquinoline-1(2*H*)-carboxylate (3aa) (Table 1, entry 1). Prepared from 1aa (0.14 g, 0.57 mmol), p-TsOH (0.11 g, 0.57 mmol), BQ (61.6 mg, 0.57 mmol) and PdCl<sub>2</sub>(CH<sub>3</sub>CN)<sub>2</sub> (7.4 mg, 0.028 mmol) in dioxane (38 mL). The reaction mixture was stirred for 16 h at room temperature and after work-up and purification by flash column chromatography (silica gel, petroleum ether/AcOEt 7/3), 3aa was obtained as an oil (0.12 g, 85%): <sup>1</sup>H NMR (300 MHz, CDCl<sub>3</sub>): δ 3.78 (s, 3H), 3.80 (s, 6H), 4.32 (dd, J = 4.3, 1.7 Hz, 2H), 5.82 (dt, J = 9.6, 4.3 Hz, 1H), 6.24 (d, J = 2.3 Hz, 1H), 6.76 (dt, J = 9.6, 1.7 Hz, 1H), 6.85 (br s, 1H) ppm; <sup>13</sup>C{<sup>1</sup>H} NMR (75.5 MHz, CDCl<sub>3</sub>): δ 43.2, 53.0, 55.4, 55.6, 94.8, 101.0, 111.2, 120.7, 120.8, 138.2, 154.7, 155.6, 159.4 ppm; IR (ATR): 1702 cm<sup>-1</sup>; MS (EI) m/z (rel intensity): 249.1 (M<sup>+</sup>, 79), 190.1 (100); HRMS (CI-TOF): calcd. for C<sub>13</sub>H<sub>16</sub>NO<sub>4</sub>: 250.1079 [MH<sup>+</sup>]; found, 250.1085.

tert-Butyl 5,7-dimethoxyquinoline-1(2*H*)-carboxylate (3ba) (Table 1, entry 3). Prepared from 1ba (0.12 g, 0.40 mmol), p-TsOH (75.2 mg, 0.40 mmol), BQ (42.3 mg, 0.40 mmol) and PdCl<sub>2</sub>(CH<sub>3</sub>CN)<sub>2</sub> (10.3 mg, 0.040 mmol) in dioxane (26.3 mL). The reaction mixture was stirred for 1.5 h at room temperature and after work-up and purification by flash column chromatography (silica gel, petroleum ether/AcOEt 9/1), **3ba** was obtained as an oil (67.3 mg, 58 %):  $^{1}$ H NMR (300 MHz, CDCl<sub>3</sub>):  $\delta$  1.52 (s, 9H), 3.80 (s, 6H), 4.28 (dd, J = 4.3, 1.7 Hz, 2H), 5.82 (dt, J = 9.6, 4.3 Hz, 1H), 6.21 (d, J = 2.3 Hz, 1H), 6.72-6.79 (m, 1H), 6.82 (d, J = 2.3 Hz, 1H) ppm;  $^{113}$ C{ $^{1}$ H} NMR (75.5 MHz, CDCl<sub>3</sub>):  $\delta$  28.4, 42.8, 55.4, 55.6, 81.1, 94.5, 101.1, 111.2, 120.8, 121.0, 138.7, 153.1, 155.5, 159.1 ppm; IR (ATR): 1649 cm<sup>-1</sup>;

MS (ESI) m/z (rel intensity): 314.1 (MNa<sup>+</sup>, 12), 292.2 (MH<sup>+</sup>, 5), 236.1 (100); HRMS (ESI-TOF): calcd. for C<sub>16</sub>H<sub>21</sub>NO<sub>4</sub>Na: 314.1368 [MNa<sup>+</sup>]; found: 314.1370. In this reaction, *tert*-butyl 4,6-dimethoxy-2-methyl-1H-indole-1-carboxylate (**4ba**) was obtained as a by product (oil, 18.9 mg, 16 %): <sup>1</sup>H NMR (300 MHz, CDCl<sub>3</sub>):  $\delta$  1.65 (s, 9H), 2.35 (d, J = 1.3 Hz, 3H), 3.86 (s, 3H), 3.87 (s, 3H), 6.30 (d, J = 2.0 Hz, 1H), 7.01-7.15 (m, 1H), 7.33-7.43 (m, 1H) ppm; <sup>13</sup>C{<sup>1</sup>H} NMR (75.5 MHz, CDCl<sub>3</sub>):  $\delta$  12.3, 28.2, 55.3, 55.6, 82.9, 91.4, 94.2, 114.8, 116.7, 120.0, 137.6, 149.9, 154.9, 158.8 ppm; IR (ATR): 1724 cm<sup>-1</sup>; MS (ESI) m/z (rel intensity): 292.2 (MH<sup>+</sup>, 58), 236.1 (100); HRMS (ESI-TOF): calcd. for C<sub>16</sub>H<sub>22</sub>NO<sub>4</sub>: 292.1549 [MH<sup>+</sup>]; found, 292.1557.

Benzyl 5,7-dimethoxyquinoline-1(2*H*)-carboxylate (3ca) (Table 1, entry 8). Prepared from 1ca (0.11 g, 0.33 mmol), p-TsOH (62.8 g, 0.33 mmol), BQ (35.7 mg, 0.33 mmol) and PdCl<sub>2</sub>(CH<sub>3</sub>CN)<sub>2</sub> (8.6 mg, 0.033 mmol) in dioxane (22.0 mL). The reaction mixture was stirred for 3 h at room temperature and after work-up and purification by flash column chromatography (silica gel, petroleum ether/AcOEt 9/1), 3ca was obtained as an oil (71.5 mg, 67 %):  $^{1}$ H NMR (300 MHz, CDCl<sub>3</sub>):  $\delta$  3.68 (s, 3H), 3.80 (s, 3H), 4.37 (d, J = 4.2 Hz, 2H), 5.24 (s, 2H), 5.78-5.89 (m, 1H), 6.23 (d, J = 1.9 Hz, 1H), 6.73-6.85 (m, 2H), 7.28-7.44 (m, 5H) ppm;  $^{13}$ C{ $^{1}$ H} NMR (75.5 MHz, CDCl<sub>3</sub>):  $\delta$  43.2, 55.3, 55.6, 67.8, 95.1, 100.7, 111.2, 120.7, 120.8, 128.2, 128.3, 128.6, 136.1, 138.1, 154.0, 155.6, 159.3 ppm; IR (ATR): 1702 cm<sup>-1</sup>; MS (ESI) m/z (rel intensity): 348.1 (MNa<sup>+</sup>, 100), 327.1 (MH<sup>+</sup> + 1, 9), 326.1 (MH<sup>+</sup>, 54), 282.1 (38); HRMS (ESI-TOF): calcd. for C<sub>10</sub>H<sub>10</sub>NO<sub>4</sub>Na: 348.1212 [MNa<sup>+</sup>]; found: 348.1215.

**1-[5,7-Dimethoxyquinolin-1(2***H***)-yl]ethan-1-one (3da)** (Table 1, entry 10). Prepared from **1da** (93.3 mg, 0.40 mmol), p-TsOH (75.4 mg, 0.40 mmol), BQ (42.9 mg, 0.40 mmol) and PdCl<sub>2</sub>(CH<sub>3</sub>CN)<sub>2</sub> (10.3 mg, 0.040 mmol) in dioxane (26.4 mL). The reaction mixture was stirred for 1 h at 70 °C and after work-up and purification by flash column chromatography (silica gel, petroleum ether/AcOEt 7/3), **3da** was obtained as an oil (78.2 mg, 85 %): <sup>1</sup>H NMR (300 MHz, CDCl<sub>3</sub>):  $\delta$  2.22 (s, 3H), 3.79 (s, 3H), 3.81 (s, 3H), 4.29-4.41 (m, 2H), 5.88 (dt, J = 9.5, 4.2 Hz, 1H), 6.28 (d, J = 2.2 Hz, 1H), 6.36 (br s, 1H), 6.75 (dt, J = 9.5, 1.8 Hz, 1H) ppm; <sup>13</sup>C{<sup>1</sup>H} NMR (75.5 MHz, CDCl<sub>3</sub>):  $\delta$  22.9, 41.4, 55.5, 55.7, 95.2, 102.0, 112.1, 120.8, 123.1, 138.8, 155.8, 159.2, 170.1 ppm; IR (ATR): 1659 cm<sup>-1</sup>; MS (ESI) m/z (rel intensity):

256.1 (MNa<sup>+</sup>, 83), 234.1 (MH<sup>+</sup>, 100), 192.1 (8); HRMS (ESI-TOF): calcd. for  $C_{13}H_{16}NO_3$ : 234.1130 [MH<sup>+</sup>]; found: 234.1133. In this reaction, 1-(4,6-dimethoxy-3-methyl-1*H*-indol-1-yl)ethan-1-one (4da) was obtained as a by product (solid, 9.5 mg, 10 %): mp (CH<sub>2</sub>Cl<sub>2</sub>): 141-143 °C; <sup>1</sup>H NMR (300 MHz, CDCl<sub>3</sub>):  $\delta$  2.36 (d, J = 1.3 Hz, 3H), 2.55 (s, 3H), 3.86 (s, 3H), 3.87 (s, 3H), 6.35 (d, J = 2.0 Hz, 1H), 6.88 (d, J = 1.3 Hz, 1H), 7.66 (d, J = 2.0 Hz, 1H) ppm; <sup>13</sup>C{<sup>1</sup>H} NMR (75.5 MHz, CDCl<sub>3</sub>):  $\delta$  12.4, 24.1, 55.3, 55.8, 92.9, 95.2, 114.7, 118.9, 119.5, 137.9, 154.7, 159.5, 168.7 ppm; IR (ATR): 1685 cm<sup>-1</sup>; MS (ESI) m/z (rel intensity): 234.1 (MH<sup>+</sup>, 100), 192.1 (45); HRMS (ESI-TOF): calcd. for  $C_{13}H_{16}NO_3$ : 234.1130 [MH<sup>+</sup>]; found: 234.1138.

**5,7-Dimethoxy-1-tosyl-1,2-dihydroquinoline (3fa)** (Table 4, entry 1). Prepared from **1fa** (0.11 g, 0.31 mmol), p-TsOH (58.4 g, 0.31 mmol), BQ (33.2 mg, 0.31 mmol) and PdCl<sub>2</sub>(CH<sub>3</sub>CN)<sub>2</sub> (4.0 mg, 0.015 mmol) in dioxane (20.5 mL). The reaction mixture was stirred for 16 h at room temperature and after work-up and purification by flash column chromatography (silica gel, petroleum ether/AcOEt 8/2), **3fa** was obtained as an oil (92.5 mg, 87 %):  $^{1}$ H NMR (300 MHz, CDCl<sub>3</sub>):  $\delta$  2.33 (s, 3H), 3.74 (s, 3H), 3.85 (s, 3H), 4.37 (dd, J = 4.3, 1.6 Hz, 2H), 5.40 (dt, J = 9.6, 4.3 Hz, 1H), 6.22-6.36 (m, 2H), 6.93 (d, J = 2.3 Hz, 1H), 7.08 (d, J = 8.0 Hz, 2H), 7.37 (d, J = 8.0 Hz, 2H) ppm;  $^{13}$ C{ $^{1}$ H} NMR (75.5 MHz, CDCl<sub>3</sub>):  $\delta$  21.5, 45.2, 55.6, 96.9, 102.9, 112.5, 119.0, 120.4, 127.3, 129.1, 136.6, 136.9, 143.4, 155.7, 159.6 ppm; IR (ATR): 1350 1160 cm $^{-1}$ ; MS (ESI) m/z (rel intensity): 368.1 (MNa $^{+}$ , 100), 346.1 (MH $^{+}$ , 89), 191.1 (33), 190.1 (48); HRMS (ESI-TOF): calcd. for C<sub>18</sub>H<sub>19</sub>NO<sub>4</sub>SNa: 368.0933 [MNa $^{+}$ ]; found, 368.0934.

**5,7-Dimethoxy-4-methyl-1-tosyl-1,2-dihydroquinoline (3fb)** (Table 4, entry 2). Prepared from **1fb** (0.10 g, 0.28 mmol), *p*-TsOH (54.2 g, 0.28 mmol), BQ (30.8 mg, 0.28 mmol) and PdCl<sub>2</sub>(CH<sub>3</sub>CN)<sub>2</sub> (3.7 mg, 0.014 mmol) in dioxane (19.0 mL). The reaction mixture was stirred for 16 h at room temperature and after work-up and purification by flash column chromatography (silica gel, petroleum ether/AcOEt 9/1), **3fb** was obtained as an oil (65.5 mg, 64 %): <sup>1</sup>H NMR (300 MHz, CDCl<sub>3</sub>): δ 1.58 (s, 3H), 2.33 (s, 3H), 3.72 (s, 3H), 3.86 (s, 3H), 4.10-4.22 (m, 2H), 5.03-5.14 (m, 1H), 6.33-6.40 (m, 1H), 6.90-6.97 (m, 1H), 7.05-7.14 (m, 2H), 7.30-7.38 (m, 2H) ppm; <sup>13</sup>C{<sup>1</sup>H} NMR (75.5 MHz, CDCl<sub>3</sub>): δ 21.0, 21.4, 45.2,

55.5, 55.6, 98.3, 103.6, 115.0, 118.3, 127.5, 128.9, 132.2, 136.7 ( $C_1$ ), 138.3, 143.1, 157.5, 159.2 ppm; IR (ATR): 1347, 1159 cm<sup>-1</sup>; MS (ESI) m/z (rel intensity): 382.1 (MNa<sup>+</sup>, 43), 360.1 (MH<sup>+</sup>, 100), 204.1 (10); HRMS (ESI-TOF): calcd. for  $C_{19}H_{22}NO_4S$ : 360.1270 [MH<sup>+</sup>]; found: 360.1272. In this reaction, 5,7-dimethoxy-4-methyl-1-tosyl-1,4-dihydroquinoline (**5fb**) was obtained as a by product (solid, 26.6 mg, 26 %): mp (CH<sub>2</sub>Cl<sub>2</sub>) 106-108 °C; <sup>1</sup>H NMR (300 MHz, CDCl<sub>3</sub>):  $\delta$  0.39 (d, J = 6.8 Hz, 3H), 2.34 (s, 3H), 3.35 (q, J = 6.8 Hz, 1H), 3.72 (s, 3H), 3.84 (s, 3H), 5.42 (dd, J = 7.5, 6.0 Hz, 1H), 6.29 (d, J = 2.3 Hz, 1H), 6.72 (d, J = 7.5 Hz, 1H), 7.14-7.24 (m, 3H), 7.53 (d, J = 8.3 Hz, 2H) ppm;  $^{13}C\{^{1}H\}$  NMR (75.5 MHz, CDCl<sub>3</sub>):  $\delta$  21.5, 22.7, 26.4, 55.4, 55.6, 96.7, 99.3, 115.5, 120.7, 125.1, 127.6, 129.2, 134.3, 135.9, 143.9, 157.1, 158.7 ppm; IR (ATR): 1350, 1164 cm<sup>-1</sup>; MS (ESI) m/z (rel intensity): 382.1 (MNa<sup>+</sup>, 20), 360.1 (MH<sup>+</sup>, 100),190.1 (20); HRMS (ESI-TOF): calcd. for  $C_{19}H_{22}NO_4S$ : 360.1270 [MH<sup>+</sup>]; found, 360.1269.

Synthesis of indoles 4. General procedure. To a solution of the corresponding ester 1am-aq, 1bm (1 mmol) in 1,4-dioxane (66.7 mL), p-TsOH (1 mmol), BQ (1 mmol) and PdCl<sub>2</sub>(CH<sub>3</sub>CN)<sub>2</sub> (0.1 mmol) were added and the reaction mixture was stirred at 70 °C for 4.5 h. Afterwards, water was added to quench the reaction and it was extracted with CH<sub>2</sub>Cl<sub>2</sub> (3 × 10 mL). The combined organic extracts were washed with brine (10 mL) and dried (Na<sub>2</sub>SO<sub>4</sub>). The solvent was evaporated *in vacuo* and the residue was purified by flash column chromatography (silica gel, petroleum ether/AcOEt) affording the corresponding 3-substituted indoles 4am-aq, 4bm.

Methyl 4,6-dimethoxy-3-(2-methoxy-2-oxoethyl)-1*H*-indole-1-carboxylate (4am) (Table 3, entry 1). Prepared from 1am (90.7 mg, 0.29 mmol), *p*-TsOH (55.8 mg, 0.29 mmol), BQ (31.7 mg, 0.29 mmol) and PdCl<sub>2</sub>(CH<sub>3</sub>CN)<sub>2</sub> (7.6 mg, 0.029 mmol) in dioxane (19.4 mL). After work-up and purification by flash column chromatography (silica gel, petroleum ether/AcOEt 8/2), 4am was obtained as a solid (61.1 mg, 68 %): mp (CH<sub>2</sub>Cl<sub>2</sub>): 98-101 °C; <sup>1</sup>H NMR (300 MHz, CDCl<sub>3</sub>): δ 3.70 (s, 3H), 3.80 (d, J = 0.9 Hz, 2H), 3.81 (s, 3H), 3.85 (s, 3H), 3.98 (s, 3H), 6.30 (d, J = 2.0, 1H), 7.28 (br s, 1H), 7.37 (s, 1H) ppm;  $^{13}$ C{ $^{1}$ H} NMR (75.5 MHz, CDCl<sub>3</sub>): δ 32.3, 51.9, 53.6, 55.2, 55.7, 91.6, 94.7, 113.7, 114.1, 121.1, 137.5,

151.4, 154.3, 159.3, 172.2 ppm; IR (ATR): 1728 cm<sup>-1</sup> MS (ESI) *m/z* (rel intensity): 308.1 (MH<sup>+</sup>, 100), 248.1 (2); HRMS (ESI-TOF): calcd. for C<sub>15</sub>H<sub>18</sub>NO<sub>6</sub>: 308.1134 [MH<sup>+</sup>]; found, 308.1136.

tert-Butyl 4,6-dimethoxy-3-(2-methoxy-2-oxoethyl)-1*H*-indole-1-carboxylate (4bm) (Table 3, entry 2). Prepared from 1bm (0.11 g, 0.33 mmol), *p*-TsOH (62.0 mg, 0.33 mmol), BQ (38.8 mg, 0.33 mmol) and PdCl<sub>2</sub>(CH<sub>3</sub>CN)<sub>2</sub> (8.5 mg, 0.033 mmol) in dioxane (21.7 mL). After work-up and purification by flash column chromatography (silica gel, petroleum ether/AcOEt 9/1), 4bm was obtained as a solid (46.4 mg, 41 %): mp (CH<sub>2</sub>Cl<sub>2</sub>): 103-105 °C; ¹H NMR (300 MHz, CDCl<sub>3</sub>): δ 1.64 (s, 9H), 3.71 (s, 3H), 3.80 (s, 2H), 3.81 (s, 3H), 3.86 (s, 3H), 6.29 (d, J = 1.7, 1H), 7.26 (br s, 1H), 7.35 (s, 1H) ppm;  $^{13}$ C{ $^{1}$ H} NMR (75.5 MHz, CDCl<sub>3</sub>): δ 28.2, 32.4, 51.9, 55.2, 55.7, 83.3, 91.6, 94.5, 113.2, 113.8, 121.7, 137.4, 149.7, 154.2, 159.1, 172.4 ppm; IR (ATR): 1756, 1720 cm<sup>-1</sup>; MS (ESI) m/z (rel intensity): 350.2 (MH<sup>+</sup>, 100), 294.1 (72); HRMS (ESI-TOF):calcd. for C<sub>18</sub>H<sub>24</sub>NO<sub>6</sub>: 350.1604 [MH<sup>+</sup>]; found, 350.1606.

Methyl 3-(2-ethoxy-2-oxoethyl)-4,6-dimethoxy-1*H*-indole-1-carboxylate (4an) (Table 3, entry 3). Prepared from 1an (0.13 g, 0.39), *p*-TsOH (75.1 mg, 0.39 mmol), BQ (42.7 mg, 0.39 mmol) and PdCl<sub>2</sub>(CH<sub>3</sub>CN)<sub>2</sub> (10.2 mg, 0.039 mmol) in dioxane (26.3 mL). After work-up and purification by flash column chromatography (silica gel, petroleum ether/AcOEt 8/2), 4an was obtained as a solid (86.4 mg, 68 %): mp (CH<sub>2</sub>Cl<sub>2</sub>): 77-80 °C; <sup>1</sup>H NMR (300 MHz, CDCl<sub>3</sub>): δ 1.25 (t, J = 7.1 Hz, 3H), 3.78 (s, 2H), 3.81 (s, 3H), 3.85 (s, 3H), 3.97 (s, 3H), 4.17 (q, J = 7.1 Hz, 2H), 6.30 (d, J = 1.9, 1H), 7.28 (br s, 1H), 7.37 (s, 1H) ppm; <sup>13</sup>C{<sup>1</sup>H} NMR (75.5 MHz, CDCl<sub>3</sub>): δ 14.3, 32.6, 53.6, 55.2, 55.7, 60.6, 91.5, 94.6, 113.8, 114.3, 121.1, 137.5, 151.5, 154.3, 159.3, 171.7 ppm; IR (ATR): 1731 cm<sup>-1</sup>; MS (ESI) m/z (rel intensity): 322.1 (MH<sup>+</sup>, 100), 248.1 (3); HRMS (ESI-TOF): calcd. for C<sub>16</sub>H<sub>20</sub>NO<sub>6</sub>: 322.1291 [MH<sup>+</sup>]; found: 322.1300.

Methyl 3-(2-buthoxy-2-oxoethyl)-4,6-dimethoxy-1*H*-indole-1-carboxylate (4ao) (Table 3, entry 4). Prepared from 1ao (0.11 g, 0.31), *p*-TsOH (58.6 mg, 0.31 mmol), BQ (33.3 mg, 0.31 mmol) and PdCl<sub>2</sub>(CH<sub>3</sub>CN)<sub>2</sub> (8.0 mg, 0.031 mmol) in dioxane (20.5 mL). After work-up and purification by flash column chromatography (silica gel, petroleum ether/AcOEt 8/2), 4ao was obtained as a solid (68.0 mg, 63 %): mp (CH<sub>2</sub>Cl<sub>2</sub>): 79-80 °C; <sup>1</sup>H NMR (300 MHz, CDCl<sub>3</sub>):  $\delta$  0.90 (t, J = 7.3 Hz, 3H), 1.22-1.46 (m,

2H), 1.51-1.69 (m, 2H), 3.79 (s, 2H), 3.81 (s, 3H), 3.86 (s, 3H), 3.99 (s, 3H), 4.17 (t, J = 6.7 Hz, 2H), 6.30 (d, J = 2.0, 1H), 7.29 (br s, 1H), 7.38 (s, 1H) ppm;  $^{13}C\{^{1}H\}$  NMR (75.5 MHz, CDCl<sub>3</sub>):  $\delta$  13.7, 19.1, 30.7, 32.6, 53.6, 55.2, 55.7, 64.5, 91.5, 94.6, 113.8, 114.3, 121.1, 137.5, 151.5, 154.3, 159.3, 171.8 ppm; IR (ATR): 1731 cm<sup>-1</sup>; MS (ESI) m/z (rel intensity): 350.2 (MH<sup>+</sup>, 100), 349.2 (5); HRMS (ESI-TOF): calcd. for  $C_{18}H_{24}NO_6$ : 350.1604 [MH<sup>+</sup>]; found, 350.1604.

Methyl 3-[2-(*tert*-butoxy)-2-oxoethyl]-4,6-dimethoxy-1*H*-indole-1-carboxylate (4ap) (Table 3, entry 5). Prepared from 1ap (0.14 g, 0.40), *p*-TsOH (75.9 mg, 0.40 mmol), BQ (43.2 mg, 0.40 mmol) and PdCl<sub>2</sub>(CH<sub>3</sub>CN)<sub>2</sub> (10.4 mg, 0.040 mmol) in dioxane (26.6 mL). After work-up and purification by flash column chromatography (silica gel, petroleum ether/AcOEt 9/1), 4ap was obtained as a solid (75.3 mg, 54 %): <sup>1</sup>H NMR (300 MHz, CDCl<sub>3</sub>): δ 1.45 (s, 9H), 3.70 (s, 2H), 3.83 (s, 3H), 3.86 (s, 3H), 3.98 (s, 3H), 6.30 (d, J = 2.0, 1H), 7.27 (br s, 1H), 7.37 (s, 1H) ppm; <sup>13</sup>C{<sup>1</sup>H} NMR (75.5 MHz, CDCl<sub>3</sub>): δ 28.3, 33.6, 53.6, 55.1, 55.7, 80.3, 91.5, 94.6, 113.9, 114.8, 121.0, 137.5, 151.5, 154.3, 159.2, 171.0 ppm; IR (ATR): 1735 cm<sup>-1</sup>; MS (ESI) m/z (rel intensity): 350.2 (MH<sup>+</sup>, 31), 294.1 (100); MS (ESI) m/z (rel intensity): calcd. for C<sub>18</sub>H<sub>24</sub>NO<sub>6</sub>: 350.1604 [MH<sup>+</sup>]; found, 350.1608.

Methyl 3-[2-(benzyloxy)-2-oxoethyl]-4,6-dimethoxy-1*H*-indole-1-carboxylate (4aq) (Table 3, entry 6). Prepared from 1aq (0.10 g, 0.27), p-TsOH (51.2 mg, 0.27 mmol), BQ (29.1 mg, 0.27 mmol) and PdCl<sub>2</sub>(CH<sub>3</sub>CN)<sub>2</sub> (7.0 mg, 0.027 mmol) in dioxane (17.9 mL). After work-up and purification by flash column chromatography (silica gel, petroleum ether/AcOEt 8/2), 4aq was obtained as a solid (80.4 mg, 78 %): mp (CH<sub>2</sub>Cl<sub>2</sub>): 136-138 °C; <sup>1</sup>H NMR (300 MHz, CDCl<sub>3</sub>):  $\delta$  3.66 (s, 3H), 3.85 (s, 2H), 3.87 (s, 3H), 3.99 (s, 3H), 5.17 (s, 2H), 6.28 (d, J = 1.9, 1H), 7.24-7.45 (m, 7H) ppm; <sup>13</sup>C{<sup>1</sup>H} NMR (75.5 MHz, CDCl<sub>3</sub>):  $\delta$  32.6, 53.6, 55.0, 55.7, 66.4, 91.5, 94.7, 113.8, 114.1, 121.2, 128.1, 128.3, 128.5, 136.2, 137.5, 151.5, 154.3, 159.3, 171.5 ppm; IR (ATR): 1735 cm<sup>-1</sup>; MS (ESI) m/z (rel intensity): 406.1 (MNa<sup>+</sup> + 1, 81), 384.1 (MH<sup>+</sup>, 100), 383.1 (17); HRMS (ESI-TOF): calcd. for C<sub>21</sub>H<sub>22</sub>NO<sub>6</sub>: 384.1447 [MH<sup>+</sup>]; found, 384.1452.

**Synthesis of 1,4-dihydroquinolines 5. General procedure.** To a solution of the corresponding *N*-ptotected (3,5-dimethoxyphenyl)allyl aniline **1** (1 mmol) in 1,4-dioxane (66.7 mL), *p*-TsOH (1 mmol),

BQ (1 mmol) and PdCl<sub>2</sub>(CH<sub>3</sub>CN)<sub>2</sub> (0.05 mmol) were added and the reaction mixture was stirred at room temperature for 16 h. Afterwards, water was added to quench the reaction and it was extracted with  $CH_2Cl_2$  (3 × 10 mL). The combined organic extracts were washed with brine (10 mL) and dried (Na<sub>2</sub>SO<sub>4</sub>). The solvent was evaporated *in vacuo* and the residue was purified by flash column chromatography (silica gel, petroleum ether/AcOEt) affording the corresponding 1,4-dihydroquinolines 5.

Methyl 5,7-dimethoxy-4-methylquinoline-1(*4H*)-carboxylate (5ab) (Table 2). Prepared from 1ab (0.11 g, 0.42 mmol), p-TsOH (79.8 mg, 0.42 mmol), BQ (45.4 mg, 0.42 mmol) and PdCl<sub>2</sub>(CH<sub>3</sub>CN)<sub>2</sub> (5.4 mg, 0.021 mmol) in dioxane (28 mL). After work-up and purification by flash column chromatography (silica gel, petroleum ether/AcOEt 7/3), **5ab** was obtained as an oil (62.6 mg, 57 %): <sup>1</sup>H NMR (300 MHz, CDCl<sub>3</sub>): δ 1.14 (d, J = 6.8 Hz, 3H), 3.53-3.70 (m, 1H), 3.80 (s, 3H), 3.86 (s, 6H), 5.28-5,44 (m, 1H), 6.30 (d, J = 2.2 Hz, 1H), 6.92 (d, J = 7.7 Hz, 1H), 7.29 (d, J = 2.2 Hz, 1H) ppm; <sup>13</sup>C{<sup>1</sup>H} NMR (75.5 MHz, CDCl<sub>3</sub>): δ 22.1, 26.1, 53.2, 55.4, 55.5, 95.5, 98.1, 114.6, 116.0, 125.1, 137.3, 153.2, 156.8, 158.4 ppm; IR (ATR): 1705 cm<sup>-1</sup>; MS (EI) m/z (rel intensity): 263.1 (M<sup>+</sup>, 10), 248.2 (100), 189.1 (64); HRMS (ESI-TOF): calcd. for C<sub>14</sub>H<sub>18</sub>NO<sub>4</sub>: 264.1236 [MH<sup>+</sup>]; found, 264.1251.

Methyl 5,7-dimethoxy-4-phenylquinoline-1(*4H*)-carboxylate (5ac) (Table 2). Prepared from 1ac (98.8 mg, 0.30 mmol), p- TsOH (57.4 mg, 0.30 mmol), BQ (32.6 mg, 0.30 mmol) and PdCl<sub>2</sub>(CH<sub>3</sub>CN)<sub>2</sub> (3.9 mg, 0.015 mmol) in dioxane (20.1 mL). After work-up and purification by flash column chromatography (silica gel, petroleum ether/AcOEt 8/2), 5ac was obtained as a solid (76.0 mg, 77 %): mp (CH<sub>2</sub>Cl<sub>2</sub>) 137-140 °C; <sup>1</sup>H NMR (300 MHz, CDCl<sub>3</sub>):  $\delta$  3.70 (s, 3H), 3.83 (s, 3H), 3.89 (s, 3H), 4.82 (d, J = 6.0 Hz, 1H), 5.42-5.55 (m, 1H), 6.29 (br s, 1H), 7.07 (d, J = 7.8 Hz, 1H), 7.11-7.28 (m, 5H), 7.43 (br s, 1H) ppm; <sup>13</sup>C{<sup>1</sup>H} NMR (75.5 MHz, CDCl<sub>3</sub>):  $\delta$  37.3, 53.4, 55.4, 55.6, 95.8, 97.9, 112.1, 113.9, 125.2, 126.2, 127.4, 128.4, 137.5, 144.8, 153.2, 157.2, 159.0 ppm; IR (ATR): 1727 cm<sup>-1</sup>; MS (EI) m/z (rel intensity): 325.1 (M<sup>+</sup>, 20), 248.1 (100), 189.1 (19); HRMS (ESI-TOF): calcd. for C<sub>19</sub>H<sub>20</sub>NO<sub>4</sub>: 326.1392 [MH<sup>+</sup>]; found: 326.1400.

tert-Butyl 5,7-dimethoxy-4-phenylquinoline-1(4H)-carboxylate (5bc) (Table 2). Prepared from 1bc (0.11 g, 0.29 mmol), p- TsOH (55.3 mg, 0.29 mmol), BQ (31.4 mg, 0.29 mmol) and PdCl<sub>2</sub>(CH<sub>3</sub>CN)<sub>2</sub> (3.8 mg, 0.015 mmol) in dioxane (19.3 mL). After work-up and purification by flash column chromatography (silica gel, petroleum ether/AcOEt 9/1), **5bc** was obtained as a solid (77.4 mg, 73 %): mp (CH<sub>2</sub>Cl<sub>2</sub>) 110-112 °C; <sup>1</sup>H NMR (300 MHz, CDCl<sub>3</sub>):  $\delta$  1.61 (s, 9H), 3.71 (s, 3H), 3.84 (s, 3H), 4.83 (d, J = 6.2 Hz, 1H), 5.45 (dd, J = 7.7, 6.2 Hz, 1H), 6.28 (d, J = 2.3 Hz, 1H), 7.06 (d, J = 7.7 Hz, 1H), 7.11-7.28 (m, 5H), 7.37 (d, J = 2.3 Hz, 1H) ppm;  $^{13}$ C { $^{1}$ H} NMR (75.5 MHz, CDCl<sub>3</sub>):  $\delta$  28.4, 37.4, 55.4, 55.6, 82.2, 95.5, 98.4, 112.4, 113.2, 126.0, 126.1, 127.5, 128.4, 137.9, 145.1, 151.6, 157.1, 158.9 ppm; IR (ATR): 1727 cm<sup>-1</sup>; MS (EI) m/z (rel intensity): 390.2 (MNa<sup>+</sup>, 27), 312.1 (100); HRMS (ESI-TOF): calcd. for: C<sub>22</sub>H<sub>25</sub>NO<sub>4</sub>Na: 390.1681 [MNa<sup>+</sup>]; found: 390.1684.

Methyl 5,7-dimethoxy-4-(*p*-tolyl)quinoline-1(*4H*)-carboxylate (5ad) (Table 2). Prepared from 1ad (0.12 g, 0.36 mmol), *p*-TsOH (67.8 mg, 0.36 mmol), BQ (38.5 mg, 0.36 mmol) and PdCl<sub>2</sub>(CH<sub>3</sub>CN)<sub>2</sub> (4.6 mg, 0.018 mmol) in dioxane (23.8 mL). After work-up and purification by flash column chromatography (silica gel, petroleum ether/AcOEt 8/2), 5ad was obtained as a solid (98.7 mg, 82 %): mp (CH<sub>2</sub>Cl<sub>2</sub>) 105-106 °C; <sup>1</sup>H NMR (300 MHz, CDCl<sub>3</sub>): δ 2.29 (s, 3H), 3.71 (s, 3H), 3.83 (s, 3H), 3.89 (s, 3H), 4.79 (d, J = 6.2 Hz, 1H), 5.48 (dd, J = 7.7, 6.2 Hz, 1H), 6.29 (d, J = 2.3 Hz, 1H), 6.98-7.13 (m, 5H), 7.42 (d, J = 2.3 Hz, 1H) ppm; <sup>13</sup>C {<sup>1</sup>H} NMR (75.5 MHz, CDCl<sub>3</sub>): δ 21.0, 36.8, 53.3, 55.4, 55.6, 95.8, 97.9, 112.3, 114.1, 125.0, 127.3, 129.1, 135.7, 137.5, 141.9, 153.2, 157.2, 158.9 ppm; IR (ATR): 1727 cm<sup>-1</sup>; MS (ESI) m/z (rel intensity): 340.2 (MH<sup>+</sup>, 100), 248.1 (3); HRMS (ESI-TOF): calcd. for C<sub>20</sub>H<sub>22</sub>NO<sub>4</sub>: 340.1549 [MH<sup>+</sup>]; found: 340.1553.

Methyl 5,7-dimethoxy-4-(m-tolyl)quinoline-1(4H)-carboxylate (5ae) (Table 2). Prepared from 1ae (0.11 g, 0.31 mmol), p-TsOH (59.0 mg, 0.31 mmol), BQ (33.5 mg, 0.31 mmol) and PdCl<sub>2</sub>(CH<sub>3</sub>CN)<sub>2</sub> (4.0 mg, 0.016 mmol) in dioxane (20.7 mL). After work-up and purification by flash column chromatography (silica gel, petroleum ether/AcOEt 8/2), 5ae was obtained as a solid (96.5 mg, 92 %): mp (CH<sub>2</sub>Cl<sub>2</sub>) 101-102 °C; <sup>1</sup>H NMR (300 MHz, CDCl<sub>3</sub>):  $\delta$  2.33 (s, 3H), 3.71 (s, 3H), 3.84 (s, 3H), 3.90 (s, 3H), 4.79 (d, J = 6.2 Hz, 1H), 5.48 (m, 1H), 6.30 (d, J = 2.1 Hz, 1H), 6.91-7.18 (m, 5H), 7.43 (d, J =

2.1 Hz, 1H) ppm;  ${}^{13}C\{{}^{1}H\}$  NMR (75.5 MHz, CDCl<sub>3</sub>):  $\delta$  21.5, 37.2, 53.3, 55.4, 55.6, 95.8, 97.9, 112.1, 114.0, 124.4, 125.0, 127.0, 128.1, 128.3, 137.6, 137.9, 144.8, 153.2, 157.3, 159.0 ppm; IR (ATR): 1727 cm<sup>-1</sup>; MS (ESI) m/z (rel intensity): 340.2 (MH<sup>+</sup>, 100), 248.1 (2); HRMS (ESI-TOF): calcd. for  $C_{20}H_{22}NO_4$ : 340.1549 [MH<sup>+</sup>]; found: 340.1555.

Methyl 5,7-dimethoxy-4-(*o*-tolyl)quinoline-1(*4H*)-carboxylate (5af) (Table 2). Prepared from 1af (0.11 g, 0.31 mmol), p-TsOH (59.6 mg, 0.31 mmol), BQ (33.8 mg, 0.31 mmol) and PdCl<sub>2</sub>(CH<sub>3</sub>CN)<sub>2</sub> (4.1 mg, 0.016 mmol) in dioxane (20.9 mL). After work-up and purification by flash column chromatography (silica gel, petroleum ether/AcOEt 8/2), 5af was obtained as a solid (87.6 mg, 82 %): mp (CH<sub>2</sub>Cl<sub>2</sub>) 118-121 °C; <sup>1</sup>H NMR (300 MHz, CDCl<sub>3</sub>):  $\delta$  2.53 (s, 3H), 3.63 (s, 3H), 3.86 (s, 3H), 3.89 (s, 3H), 5.01 (d, J = 5.9 Hz, 1H), 5.43 (m, 1H), 6.29 (d, J = 2.3 Hz, 1H), 6.77-7.17 (m, 5H), 7.50 (d, J = 2.3 Hz, 1H) ppm; <sup>13</sup>C{<sup>1</sup>H} NMR (75.5 MHz, CDCl<sub>3</sub>):  $\delta$  17.3, 34.0, 53.3, 55.4, 55.7, 95.8, 97.8, 112.1, 112.5, 124.6, 126.0, 126.6, 127.5, 129.9, 134.6, 138.1, 143.6, 153.2, 157.3, 159.0 ppm; IR (ATR): 1724 cm<sup>-1</sup>; MS (ESI) m/z (rel intensity): 340.2 (MH<sup>+</sup>, 100), 248.1 (2); HRMS (ESI-TOF): calcd. for C<sub>20</sub>H<sub>22</sub>NO<sub>4</sub>: 340.1549 [MH<sup>+</sup>]; found, 340.1557.

Methyl 5,7-dimethoxy-4-(4-methoxyphenyl)quinoline-1(*4H*)-carboxylate (5ag) (Table 2). Prepared from 1ag (0.13 g, 0.37 mmol), p-TsOH (69.7 mg, 0.37 mmol), BQ (39.6 mg, 0.37 mmol) and PdCl<sub>2</sub>(CH<sub>3</sub>CN)<sub>2</sub> (4.8 mg, 0.018 mmol) in dioxane (24.4 mL). After work-up and purification by flash column chromatography (silica gel, petroleum ether/AcOEt 8/2), 5ag was obtained as a solid (98.7 mg, 82 %): mp (CH<sub>2</sub>Cl<sub>2</sub>) 109-110 °C; <sup>1</sup>H NMR (300 MHz, CDCl<sub>3</sub>):  $\delta$  3.71 (s, 3H), 3.75 (s, 3H), 3.82 (s, 3H), 3.89 (s, 3H), 4.77 (d, J = 6.2 Hz, 1H), 5.47 (dd, J = 7.7, 6.2 Hz, 1H), 6.29 (d, J = 2.3 Hz, 1H), 6.78 (d, J = 8.7 Hz, 2H), 7.06 (d, J = 7.7 Hz, 1H), 7.12 (d, J = 8.7 Hz, 2H), 7.41 (d, J = 2.3 Hz, 1H) ppm; <sup>13</sup>C{<sup>1</sup>H} NMR (75.5 MHz, CDCl<sub>3</sub>):  $\delta$  36.4, 53.3, 55.2, 55.4, 55.6, 95.8, 98.0, 112.5, 113.8, 114.2, 125.0, 128.4, 137.1, 137.4, 153.2, 157.1, 158.0, 158.9 ppm; IR (ATR): 1727 cm<sup>-1</sup>; MS (ESI) m/z (rel intensity): 378.1 (MNa<sup>+</sup>, 100), 356.2 (MH<sup>+</sup>, 99), 248.1 (16); HRMS (ESI-TOF): calcd. for C<sub>20</sub>H<sub>21</sub>NO<sub>5</sub>Na: 378.1317 [MNa<sup>+</sup>]; found: 378.1324.

Methyl 5,7-dimethoxy-4-(3-methoxyphenyl)quinoline-1(4*H*)-carboxylate (5ah) (Table 2). Prepared from 1ah (57.6 mg, 0.16 mmol), p-TsOH (30.7 mg, 0.16 mmol), BQ (17.4 mg, 0.16 mmol) and PdCl<sub>2</sub>(CH<sub>3</sub>CN)<sub>2</sub> (2.1 mg, 0.008 mmol) in dioxane (10.8 mL). After work-up and purification by flash column chromatography (silica gel, petroleum ether/AcOEt 8/2), 5ah was obtained as a solid (46.1 mg, 81 %): mp (CH<sub>2</sub>Cl<sub>2</sub>) 101-103 °C; <sup>1</sup>H NMR (300 MHz, CDCl<sub>3</sub>): δ 3.71 (s, 3H), 3.74 (s, 3H), 3.82 (s, 3H), 3.88 (s, 3H), 4.80 (d, J = 6.2 Hz, 1H), 5.38-5.54 (m, 1H), 6.29 (d, J = 1.8 Hz, 1H), 6.65-7.18 (m, 5H), 7.41 (d, J = 2.1 Hz, 1H) ppm; <sup>13</sup>C{<sup>1</sup>H} NMR (75.5 MHz, CDCl<sub>3</sub>): δ 37.2, 53.3, 55.0, 55.4, 55.6, 95.8, 98.0, 111.3, 112.0, 113.3, 113.8, 119.8, 125.3, 129.3, 137.5, 146.4, 153.1, 157.2, 159.0, 159.6 ppm; IR (ATR): 1720 cm<sup>-1</sup>; MS (ESI) m/z (rel intensity): 356.2 (MH<sup>+</sup>, 100), 248.1 (1); MS (ESI) m/z (rel intensity): calcd. for C<sub>20</sub>H<sub>22</sub>NO<sub>5</sub>: 356.1498 [MH<sup>+</sup>]; found, 356.1510.

Methyl 4-[(1,1'-biphenyl)-4-yl]-5,7-dimethoxyquinoline-1(4H)-carboxylate (5ai) (Table 2). Prepared from 1ai (0.11 g, 0.28 mmol), p- TsOH (53.9 mg, 0.28 mmol), BQ (30.7 mg, 0.28 mmol) and PdCl<sub>2</sub>(CH<sub>3</sub>CN)<sub>2</sub> (3.7 mg, 0.014 mmol) in dioxane (18.9 mL). After work-up and purification by flash column chromatography (silica gel, petroleum ether/AcOEt 8/2), 5ai was obtained as a solid (82.6 mg, 73 %): mp (CH<sub>2</sub>Cl<sub>2</sub>) 54-56 °C; <sup>1</sup>H NMR (300 MHz, CDCl<sub>3</sub>):  $\delta$  3.74 (s, 3H), 3.85 (s, 3H), 3.92 (s, 3H), 4.89 (d, J = 6.2 Hz, 1H), 5.53 (dd, J = 7.7, 6.2 Hz, 1H), 6.33 (d, J = 2.3 Hz, 1H), 7.11 (d, J = 7.7 Hz, 1H), 7.20-7.71 (m, 10H) ppm; <sup>13</sup>C{<sup>1</sup>H} NMR (75.5 MHz, CDCl<sub>3</sub>):  $\delta$  36.9, 53.4, 55.4, 55.6, 95.8, 98.0, 112.0, 113.8, 125.4, 127.0, 127.1, 127.2, 127.8, 128.7, 137.5, 139.1, 141.1, 143.9, 153.2, 157.2, 159.1 ppm; IR (ATR): 1724 cm<sup>-1</sup>; MS (ESI) m/z (rel intensity):402.2 (MH<sup>+</sup>, 100), 248.1 (1); HRMS (ESI): m/z calcd. for C<sub>25</sub>H<sub>24</sub>NO<sub>4</sub>: 402.1705 [MH<sup>+</sup>]; found, 402.1710.

Methyl 4-[4-(*tert*-butyl)phenyl]-5,7-dimethoxyquinoline-1(*4H*)-carboxylate (5aj) (Table 2). Prepared from 1aj (91.5 mg, 0.24 mmol), p-TsOH (45.4 mg, 0.24 mmol), BQ (25.8 mg, 0.24 mmol) and PdCl<sub>2</sub>(CH<sub>3</sub>CN)<sub>2</sub> (3.1 mg, 0.012 mmol) in dioxane (15.9 mL). After work-up and purification by flash column chromatography (silica gel, petroleum ether/AcOEt 9/1), 5aj was obtained as a solid (79.1 mg, 87 %): mp (CH<sub>2</sub>Cl<sub>2</sub>) 107-109 °C; <sup>1</sup>H NMR (300 MHz, CDCl<sub>3</sub>): δ 1.29 (s, 9H), 3.73 (s, 3H), 3.83 (s, 3H), 3.90 (s, 3H), 4.82 (d, J = 6.3 Hz, 1H), 5.51 (dd, J = 7.6, 6.3 Hz, 1H), 6.30 (d, J = 2.3 Hz, 1H), 7.08 (d, J

= 7.7 Hz, 1H), 7.15 (d, J = 8.3 Hz, 2H), 7.26 (d, J = 8.3 Hz, 2H), 7.41 (d, J = 2.3 Hz, 1H) ppm;  $^{13}$ C{ $^{1}$ H} NMR (75.5 MHz, CDCl<sub>3</sub>):  $\delta$  31.4, 34.3, 36.6, 53.3, 55.4, 55.6, 95.8, 98.0, 112.6, 114.2, 125.3, 127.0, 137.5, 141.6, 148.8, 153.2, 157.1, 158.9 ppm; IR (ATR): 1724 cm<sup>-1</sup>; MS (ESI) m/z (rel intensity): 382.2 (MH<sup>+</sup>, 100), 248.1 (10); HRMS (ESI-TOF): calcd. for C<sub>23</sub>H<sub>28</sub>NO<sub>4</sub>: 382.2018 [MH<sup>+</sup>]; found, 382.2019.

Methyl 5,7-dimethoxy-4-(4-fluorophenyl)quinoline-1(4*H*)-carboxylate (5ak) (Table 2). Prepared from 1ak (0.11 mg, 0.31 mmol), p-TsOH (59.9 mg, 0.31 mmol), p-BQ (34.0 mg, 0.31 mmol) and PdCl<sub>2</sub>(CH<sub>3</sub>CN)<sub>2</sub> (4.1 mg, 0.016 mmol) in dioxane (21.0 mL). After work-up and purification by flash column chromatography (silica gel, petroleum ether/AcOEt 8/2), 5ak was obtained as a solid (77.5 mg, 72 %): mp (CH<sub>2</sub>Cl<sub>2</sub>) 129-131 °C; <sup>1</sup>H NMR (300 MHz, CDCl<sub>3</sub>): δ 3.73 (s, 3H), 3.84 (s, 3H), 3.92 (s, 3H), 4.82 (d, J = 6.2 Hz, 1H), 5.47 (dd, J = 7.7, 6.2 Hz, 1H), 6.31 (d, J = 2.3 Hz, 1H), 6.88-6.97 (m, 2H), 7.09 (d, J = 7.7 Hz, 1H), 7.14-7.21 (m, 2H), 7.45 (d, J = 2.3 Hz, 1H) ppm; <sup>13</sup>C{<sup>1</sup>H} NMR (75.5 MHz, CDCl<sub>3</sub>): δ 36.5, 53.4, 55.4, 55.6, 95.8, 98.0, 112.0, 113.6, 115.0 (d, J = 21.3 Hz), 125.3, 128.9 (d, J = 8.0 Hz), 137.4, 140.6 (d, J = 3.1 Hz), 153.1, 157.1, 159.1, 161.4 (d, J = 243.9 Hz) ppm; IR (ATR): 1724 cm<sup>-1</sup>; MS (ESI) m/z (rel intensity): 344.1 (MH<sup>+</sup>, 100), 301.1 (1); HRMS (ESI-TOF): calcd. for C<sub>19</sub>H<sub>19</sub>FNO<sub>4</sub>: 344.1298 [MH<sup>+</sup>]; found: 344.1311.

Methyl 5,7-dimethoxy-4-(naphthalene-1-yl)quinoline-1(*4H*)-carboxylate (5al) (Table 2). Prepared from 1al (72.0 mg, 0.19 mmol), p-TsOH (36.3 mg, 0.19 mmol), BQ (20.6 mg, 0.19 mmol) and PdCl<sub>2</sub>(CH<sub>3</sub>CN)<sub>2</sub> (2.5 mg, 0.010 mmol) in dioxane (12.7 mL). After work-up and purification by flash column chromatography (silica gel, petroleum ether/AcOEt 8/2), 5al was obtained as a solid (58.4 mg, 82 %): mp (CH<sub>2</sub>Cl<sub>2</sub>) 140-142 °C; <sup>1</sup>H NMR (300 MHz, CDCl<sub>3</sub>):  $\delta$  3.54 (s, 3H), 3.86 (s, 3H), 3.89 (s, 3H), 5.61-5.71 (m, 2H), 6.33 (d, J = 2.4 Hz, 1H), 6.92-7.00 (m, 2H), 7.27-7.34 (m, 1H), 7.47-7.55 (m, 2H), 7.56-7.64 (m, 1H), 7.67 (d, J = 8.2 Hz, 1H), 7.84-7.91 (m, 1H); 8.34 (d, J = 8.4 Hz, 1H) ppm; <sup>13</sup>C{<sup>1</sup>H} NMR (75.5 MHz, CDCl<sub>3</sub>):  $\delta$  33.3, 53.3, 55.5, 55.6, 95.9, 97.9, 111.5, 113.0, 123.4, 124.1, 125.0, 125.4, 125.9, 126.1, 126.6, 128.9, 130.9, 134.0, 138.7, 141.2, 153.2, 157.3, 159.3 ppm; IR (ATR): 1727 cm<sup>-1</sup>; MS (ESI) m/z (rel intensity): 398.1 (MNa<sup>+</sup>, 53), 376.2 (MH<sup>+</sup>, 100), 248.1 (25); HRMS (ESI-TOF): calcd. for C<sub>23</sub>H<sub>22</sub>NO<sub>4</sub>: 376.1549 [MH<sup>+</sup>]; found: 376.1553.

**5,7-Dimethoxy-4-phenyl-1-tosyl-1,4-dihydroquinoline (5fc)** (Table 4, entry 3). Prepared from **1fc** (0.10 g, 0.25 mmol), p- TsOH (46.6 mg, 0.25 mmol), BQ (26.5 mg, 0.25 mmol) and PdCl<sub>2</sub>(CH<sub>3</sub>CN)<sub>2</sub> (3.2 mg, 0.012 mmol) in dioxane (16.3 mL). After work-up and purification by flash column chromatography (silica gel, petroleum ether/CH<sub>2</sub>Cl<sub>2</sub> 4/6), **5fc** was obtained as a solid (43.6 mg, 42 %): mp (CH<sub>2</sub>Cl<sub>2</sub>) 161-163 °C; <sup>1</sup>H NMR (300 MHz, CDCl<sub>3</sub>):  $\delta$  2.42 (s, 3H), 3.55 (s, 3H), 3.86 (s, 3H), 4.64 (d, J = 5.6 Hz, 1H), 5.35-5.50 (m, 1H), 6.24 (br s, 1H), 6.44-6.53 (m, 2H), 6.89-6.98 (m, 3H), 6.99-7.08 (m, 1H), 7.18 (d, J = 7.9 Hz, 2H), 7.42 (br s, 1H) 7.63 (d, J = 7.9 Hz, 2H) ppm;  $^{13}$ C{ $^{1}$ H} NMR (75.5 MHz, CDCl<sub>3</sub>):  $\delta$  21.6, 37.7, 55.4, 55.5, 96.5, 97.6, 111.2, 115.7, 124.1, 125.5, 127.2, 127.6, 127.8, 129.7, 134.7, 136.1, 144.2, 144.9, 157.9, 159.4 ppm; IR (ATR): 1350, 1154 cm<sup>-1</sup>; MS (ESI) m/z (rel intensity): 422.1 (MH+, 100), 344.1 (3), 267.1 (5). 266.1 (8); HRMS (ESI): m/z calcd. for C<sub>24</sub>H<sub>24</sub>NO<sub>4</sub>S: 422.1426 [MH+]; found: 422.1431.

**4-Benzyl-5,7-dimethoxy-1-tosyl-1,4-dihydroquinoline (5fd)** (Table 4, entry 4). Prepared from **1fd** (0.10 g, 0.24 mmol), p-TsOH (44.8 mg, 0.24 mmol), BQ (25.4 mg, 0.24 mmol) and PdCl<sub>2</sub>(CH<sub>3</sub>CN)<sub>2</sub> (3.1 mg, 0.012 mmol) in dioxane (15.7 mL). After work-up and purification by flash column chromatography (silica gel, petroleum ether/AcOEt 9/1), **5fd** was obtained as an oil (61.9 mg, 60 %):  $^{1}$ H NMR (300 MHz, CDCl<sub>3</sub>):  $\delta$  0.97-1.13 (m, 1H), 2.34 (s, 3H), 2.44-2.57 (m, 1H), 3.51-3.61 (m, 1H), 3.71 (s, 3H), 3.87 (s, 3H), 5.24 (t, J = 6.7 Hz, 1H), 6.33 (br s, 1H), 6.74 (d, J = 7.5 Hz, 1H), 6.90 (d, J = 7.5 Hz, 2H), 7.13-7.33 (m, 6H), 7.64 (d, J = 7.5 Hz, 2H) ppm;  $^{13}$ C{ $^{1}$ H} NMR (75.5 MHz, CDCl<sub>3</sub>):  $\delta$  21.6, 33.8, 44.7, 55.5, 55.6, 96.7, 99.4, 114.2, 118.8, 125.7, 126.0, 127.7, 128.1, 128.9, 129.5, 134.6, 136.3, 139.7, 144.3, 157.1, 159.0 ppm; IR (ATR): 1358, 1168 cm<sup>-1</sup>; MS (ESI) m/z (rel intensity): 458.1 (MNa<sup>+</sup>, 100), 436.2 (MH<sup>+</sup>, 91), 345.1 (15), 344.1 (96); HRMS (ESI-TOF): m/z calcd. for C<sub>25</sub>H<sub>25</sub>NO<sub>4</sub>SNa: 458.1402 [MNa<sup>+</sup>]; found, 458.1406.

(1*R*,2*S*,5*R*)-2-Isopropyl-5-methylcyclohexyl 5,7-dimethoxy-4-methylquinoline-1(4*H*)-carboxylate (5gb) (Scheme 6). Prepared from 1gb (0.11 g, 0.28 mmol), *p*-TsOH (52.5 mg, 0.28 mmol), BQ (29.8 mg, 0.28 mmol) and PdCl<sub>2</sub>(CH<sub>3</sub>CN)<sub>2</sub> (3.6 mg, 0.014 mmol) in dioxane (18.4 mL). After work-up and purification by flash column chromatography (silica gel, petroleum ether/AcOEt 18/1), 5gb was

obtained as a mixture of C-4 diastereoisomers in a 58:42 ratio and as an oil (71.3 mg, 67 %):  $[\alpha]_D^{20} = 57.9$  (c 1.13, CH<sub>2</sub>Cl<sub>2</sub>); <sup>1</sup>H NMR (300 MHz, CDCl<sub>3</sub>):  $\delta$  0.79-0.97 (m, 10H, both isom), 1.04-1.18 (m, 5H, both isom), 1.44-1.61 (m, 2H, both isom), 1.69-1.76 (m, 2H, both isom), 1.93-2.04 (m, 1H, both isom), 2.14-2.23 (m, 1H, both isom), 3.60-3.68 (m, 1H, both isom), 3.80 (s, 3H, both isom), 3.81 (s, 3H, both isom), 4.68-4.78 (m, 1H, both isom), 5.33-5.38 (m, 1H, both isom), 6.30 (d, J = 2.3 Hz, 1H, both isom), 6.93 (d, J = 7.3 Hz, 1H, minor isom)6.95 (d, J = 7.3 Hz, 1H major isom), 7.32 (d, J = 2.3 Hz, 1H, minor isom), 7.35 (d, J = 2.3 Hz, 1H, major isom); <sup>13</sup>C{<sup>1</sup>H} NMR (75.5 MHz, CDCl<sub>3</sub>):  $\delta$  (major isom.): 16.6, 20.8, 22.0, 22.1, 23.7, 26.1, 26.5, 31.5, 34.3, 41.2, 47.3, 55.4, 55.5, 76.7, 95.5, 98.1, 114.5, 115.5, 125.2, 137.5, 152.5, 156.8, 158.4 ppm (minor isom.): 16.6, 20.8, 22.1, 22.2, 23.7, 26.1, 26.7, 31.5, 34.3, 41.4, 47.3, 55.4, 55.5, 76.5, 95.6, 98.0, 114.8, 115.8, 125.3, 137.6, 152.5, 156.8, 158.4 ppm; IR (ATR): 1716 cm<sup>-1</sup>;MS (ESI) m/z (rel intensity):, 410.2 (MNa<sup>+</sup>, 82), 250.1 (9); HRMS (ESI-TOF): calcd. for C<sub>23</sub>H<sub>33</sub>NO<sub>4</sub>Na: 410.2307 [MNa<sup>+</sup>]; found: 410.2316.

(1*R*,2*S*,5*R*)-2-Isopropyl-5-methylcyclohexyl 5,7-dimethoxy-4-phenylquinoline-1(4*H*)-carboxylate (5gc) (Scheme 6). Prepared from 1gc (0.12 g, 0.26 mmol), *p*-TsOH (48.8 mg, 0.26 mmol), BQ (27.7 mg, 0.26 mmol) and PdCl<sub>2</sub>(CH<sub>3</sub>CN)<sub>2</sub> (3.3 mg, 0.013 mmol) in dioxane (17.1 mL). After work-up and purification by flash column chromatography (silica gel, petroleum ether/AcOEt 9/1), 5gc was obtained as a mixture of diastereoisomers in a 63:37 ratio and as an oil (89.4 mg, 78 %):  $[\alpha]_D^{20} = -25.3$  (c 0.88, CH<sub>2</sub>Cl<sub>2</sub>); <sup>1</sup>H NMR (300 MHz, CDCl<sub>3</sub>): δ 0.72-0.98 (m, 10H, both isom), 1.07-1.18 (m, 2H, both isom), 1.46-1.53 (m, 1H, both isom), 1.53-1.60 (m, 1H, both isom), 1.70-1.76 (m, 2H, both isom), 1.94-2.03 (m, 1H, both isom), 2.18-2.25 (m, 1H, H<sub>2</sub>·), 3.73 (s, 3H minor isom), 3.74 (s, 3H major isom), 3.83 (s, 3H, minor isom), 3.84 (s, 3H, major isom), 4.76-4.89 (m, 2H, both isom), 5.50 (ddd, J = 11.1, 7.6, 6.3 Hz, 1H, both isom), 6.28 (d, J = 2.2 Hz, 1H both isom), 7.08 (d, J = 7.6 Hz, 1H, minor isom),7.09 (d, J = 7.6 Hz, 1Hmajor isom), 7.12-7.25 (m, 5H, both isom), 7.38 (d, J = 2.2 Hz, 1H) ppm; <sup>13</sup>C{<sup>1</sup>H} NMR (75.5 MHz, CDCl<sub>3</sub>): δ (major isom.): 16.6, 20.8, 22.1, 23.7, 26.6, 31.5, 34.3, 37.3, 41.2, 47.4, 55.4, 55.6, 77.0, 95.7, 98.3, 112.5, 113.8, 125.6, 126.2, 127.4, 128.3, 137.7, 145.0, 152.5, 157.1, 158.9 ppm (minor isom.): 16.5, 20.8, 22.1, 23.6, 26.6, 31.5 (C<sub>5</sub>·), 34.3, 37.3, 41.4, 47.4, 55.4, 55.6, 76.7, 96.0, 98.2, 113.0,

114.2, 125.8, 126.2, 127.5, 128.3, 137.7, 144.8, 152.4, 157.0, 158.9 ppm; IR (ATR): 1716 cm<sup>-1</sup>; MS (ESI) *m/z* (rel intensity): 474.3 (MNa<sup>+</sup>, 100), 363.2 (5); HRMS (ESI): *m/z* calcd. for C<sub>28</sub>H<sub>37</sub>NO<sub>4</sub>Na: 474.2620 [MNa<sup>+</sup>]; found: 474.2621.

(1R,2S,5R)-2-Isopropyl-5-methylcyclohexyl 5,7-dimethoxy-4-(naphthalene-1-yl)quinolone-1 (4H)-carboxylate (5gl) (Scheme 6). Prepared from 1gl (84.8 mg, 0.17 mmol), p-TsOH (32.2 mg, 0.17 mmol), BQ (18.3 mg, 0.17 mmol) and PdCl<sub>2</sub>(CH<sub>3</sub>CN)<sub>2</sub> (2.2 mg, 0.0085 mmol) in dioxane (11.3 mL). After work-up and purification by flash column chromatography (silica gel, petroleum ether/AcOEt 9/1), **5gl** was obtained as a mixture of diastereoisomers in a 58:42 ratio and as a solid (66.5 mg, 79 %): mp (CH<sub>2</sub>Cl<sub>2</sub>) 73-75 °C;  $[\alpha]_D^{20} = -87.0 \ (0.71, \text{CH}_2\text{Cl}_2)$ ; <sup>1</sup>H NMR (300 MHz, CDCl<sub>3</sub>):  $\delta$  0.78-0.99 (m, 10H), 1.03-1.27 (m, 2H), 1.41-1.66 (m, 2H), 1.68-1.79 (m, 2H), 1.80-2.07 (m, 1H), 2.17-2.25 (m, 1H), 3.56 (s, 3H), 3.92 (s, 3H), 4.84 (qd, J = 10.7, 4.3 Hz, 1H), 5.61-5.77 (m, 2H), 6.35 (d, J = 2.2 Hz, 1H), 6.93-7.11 (m, 2H), 7.32 (t, J = 7.7 Hz, 1H), 7.49-7.58 (m, 2H), 7.62 (t, J = 7.7 Hz, 1H), 7.70 (d, J = 8.1Hz), 7.90 (d, J = 7.7 Hz, 1H); 8.39 (d, J = 8.1 Hz, 1H) ppm;  ${}^{13}C\{{}^{1}H\}$  NMR (75.5 MHz, CDCl<sub>3</sub>):  $\delta$ (major isom.): 16.7, 20.8, 22.0, 23.7, 26.6, 31.5, 33.3, 34.3, 41.1, 47.3, 55.5, 55.6, 76.7, 95.8, 98.1, 112.8, 113.4, 123.5, 124.1, 125.3, 125.9, 126.1, 126.6, 128.9, 131.0, 134.0, 138.9, 141.3, 152.5, 157.2, 159.1 ppm (minor isom.): 16.5, 20.7, 22.1, 23.6, 26.4, 31.5, 33.2, 34.3, 41.4, 47.3, 55.5, 55.6, 76.7, 96.0, 98.1, 111.6, 112.1, 123.5, 124.2, 125.3, 125.8, 126.1, 126.5, 128.9, 131.0, 134.0, 138.9, 141.3, 152.6, 157.2, 159.1 ppm; IR (ATR): 1713 cm<sup>-1</sup>; MS (ESI) m/z (rel intensity): 522.3 (MNa<sup>+</sup>, 58), 500.3 (MH<sup>+</sup>, 28), 362.1 (100); HRMS (ESI-TOF); calcd. for C<sub>32</sub>H<sub>38</sub>NO<sub>4</sub>: 500.2801 [MH<sup>+</sup>]; found, 500.2794.

Use of Boc-Val-OH as ligand. Synthesis of 5ac (1 mmol scale) (Table 2). To a solution of 1ac (0.3328 g, 1 mmol) in 1,4-dioxane (68 mL), p-TsOH (0.1934 g, 1 mmol), BQ (0,1081 g, 1 mmol), Boc-Val-OH (0.02208 g, 0.1 mmol) and PdCl<sub>2</sub>(CH<sub>3</sub>CN)<sub>2</sub> (0.019 g, 0.05 mmol) were added and the reaction mixture was stirred at room temperature for 16 h. Afterwards, water was added to quench the reaction and it was extracted with CH<sub>2</sub>Cl<sub>2</sub> (3 × 10 mL). The combined organic extracts were washed with brine (10 mL) and dried (Na<sub>2</sub>SO<sub>4</sub>). The solvent was evaporated *in vacuo* and the residue was purified by flash

column chromatography (silica gel, petroleum ether/AcOEt 8/2) affording **5ac** as a solid (0.2759 g, 85 %).

Methyl (2-allyl-3,5-dimethoxyphenyl)carbamate (6). Over a solution 2-allyl-3,5dimethoxvaniline<sup>32</sup> (51.1 mg, 0.26 mmol) and pyridine (42.6 μL, 0.53 mmol) in dry THF (7 mL) under argon atmosphere, methyl chloroformate (22.5 μL, 0.29 mmol) was added dropwise. The reaction was stirred for 16 h at room temperature and afterwards the solvent was removed under reduced pressure. The crude reaction was dissolved in CH<sub>2</sub>Cl<sub>2</sub>(15 mL) and washed with a 10% agueous solution of HCl (2 × 15 mL) and with water (15 mL). The combined organic extracts were dried (Na<sub>2</sub>SO<sub>4</sub>) and concentrated in vacuo. Purification by flash column chromatography (petroleum ether/AcOEt 8/2) afforded 6 as a solid (63.9 mg, 96 %): mp (CH<sub>2</sub>Cl<sub>2</sub>): 83-84 °C; <sup>1</sup>H NMR (300 MHz, CDCl<sub>3</sub>):  $\delta$  3.36 (dt, J = 5.6, 1.6 Hz, 2H), 3.76 (s, 3H), 3.78 (s, 3H), 3.81 (s, 3H), 4.93-5.14 (m, 2H), 5.83-5.97 (m, 1H), 5.26 (d, J = 2.4 Hz, 1H), 6.69 (br s, 1H), 7.18 (br s, 1H) ppm;  ${}^{13}C\{{}^{1}H\}$  NMR (75.5 MHz, CDCl<sub>3</sub>):  $\delta$  27.9, 52.3, 55.4, 55.8, 95.0, 97.8, 109.2, 115.2, 136.1, 137.9, 154.3, 158.1, 159.4 ppm; IR (ATR): 3310, 1695 cm<sup>-1</sup>; MS (ESI): m/z (%):274.1 (MNa<sup>+</sup>, 100), 252.1 (6); HRMS (ESI-TOF): calcd. for C<sub>13</sub>H<sub>17</sub>NO<sub>4</sub>Na: 274.1055 [MNa<sup>+</sup>]; found: 274.1060.

Methyl 4,6-dimethoxy-2-methyl-1*H*-indole-1-carboxylate (7). Over a solution of 6 (55.5 mg, 0.22 mmol) in dioxane (14.7 mL), *p*-TsOH (42.0 mg, 0.22 mmol), BQ (23.9 mg, 0.22 mmol) and PdCl<sub>2</sub>(CH<sub>3</sub>CN)<sub>2</sub> (2.9 mg, 0.011 mmol) were added. The solution was stirred at room temperature for 3 h. Afterwards, water was added to quench the reaction and it was extracted with CH<sub>2</sub>Cl<sub>2</sub> (3 × 10 mL). The combined organic extracts were washed with brine (10 mL) and dried (Na<sub>2</sub>SO<sub>4</sub>). The solvent was evaporated *in vacuo* and the residue was purified by flash column chromatography (silica gel, petroleum ether/AcOEt 9/1) affording 7 as a solid (42.7 mg, 78 %): mp (CH<sub>2</sub>Cl<sub>2</sub>): 88-90 °C; <sup>1</sup>H NMR (300 MHz, CDCl<sub>3</sub>): δ 2.54 (s, 3H), 3.87 (s, 3H), 3.89 (s, 3H), 4.02 (s, 3H), 6.35 (d, J = 1.9 Hz, 1H), 6.36 (br s, 1H), 7.36 (d, J = 1.9 Hz, 1H) ppm; <sup>13</sup>C {<sup>1</sup>H} NMR (75.5 MHz, CDCl<sub>3</sub>): δ 16.8, 53.4, 55.4, 55.8, 92.7, 94.3, 105.1, 113.7, 134.4, 138.0, 152.2, 152.9, 158.2 ppm; IR (ATR): 1720 cm<sup>-1</sup>; MS (ESI) *m/z* (rel intensity):

250.1 (MH<sup>+</sup>, 100), 190.1 (4); HRMS (ESI-TOF): calcd. for  $C_{13}H_{16}NO_4$ : 250.1079 [MH<sup>+</sup>]; found, 250.1079.

**Supporting Information Available.** Schemes for the preparation of substrates **1**. Additional cyclization assays on **1gc**. Computational data. Copies of <sup>1</sup>H and <sup>13</sup>C NMR spectra of compounds **1-7**. This material is available free of charge via the Internet at http://pubs.acs.org.

**Acknowledgments**. Ministerio de Economía y Competitividad (CTQ2016-74881-P; CTQ2016-78083-P) and Gobierno Vasco (IT1045-16) are gratefully acknowledged for their financial support. A.C.-M. wishes to thank Gobierno Vasco for a grant. Computational, technical and human support provided by Servicios Generales de Investigación SGIker (UPV/EHU, MINECO, GV/EJ, ERDF and ESF) is also acknowledged.

## References

- (1) Lei, A.; Shi, W.; Liu, W.; Zhang, H.; He, C. *Oxidative Cross-Coupling Reactions*, Wiley-VCH: Weinheim, Germany, 2017.
- (2) For selected reviews, see: (a) Ferreira, E. M.; Zhang, H.; Stoltz. B. M. Oxidative Heck-Type Reactions (Fujiwara–Moritani Reactions). In *The Mizoroki–Heck Reaction*; Oestreich, M. Ed.; Wiley: Chichester, 2009, pp 345-382. (b) Le Bras, J.; Muzart, J. Intermolecular Dehydrogenative Heck Reactions. *Chem. Rev.* 2011, 111, 117-1214. (c) Suna, E.; Shubin, K. Intramolecular Coupling via C(sp²)-H Activation. In *Science of Synthesis. Cross Coupling and Heck-Type Reactions 3. Metal-Catalyzed Heck-Type Reactions and C-H Couplings via C-H Activation*; Larhed, M. Ed.; Georg Thieme Verlag: Stuttgart, 2013; pp 643–653. (d) Zhou, L.; Lu, W. Towards Ideal Synthesis: Alkenylation of Aryl C-H Bonds by a Fujiwara–Moritani Reaction. *Chem. Eur. J.* 2014, 20, 634-642. (e) Kitamura, T.; Fujiwara, Y. In *RSC Green Chemistry Series: From C-H to C-C Bonds: Cross-Dehydrogenative-Coupling*; Vol. 26, Li, C.-J. Ed.; Royal Society of Chemistry: London, UK, 2015, pp. 33-54. (f) Topczewski, J. J.; Sanford, M. S. Carbon–hydrogen (C–H) bond activation at Pd<sup>IV</sup>: a Frontier in C–H

functionalization catalysis. *Chem. Sci.* **2015**, *6*, 70-76. (g) Gensch; T.; Hopkinson, M. N.; Glorius, F.; Wencel-Delord, J. Mild Metal-Catalyzed C–H Activation: Examples and Concepts. *Chem. Soc. Rev.* **2016**, *45*, 2900-2936.

- (3) Neufeldt, S. R.; Sanford, M. S. Controlling Site Selectivity in Palladium-Catalyzed C–H Bond Functionalization. *Acc. Chem. Res.* **2012**, *45*, 936-946.
- (4) (a) Ferreira, E. M.; Stoltz, B. M. Catalytic C-H Bond Functionalization with Palladium(II): Aerobic Oxidative Annulations of Indoles. J. Am. Chem. Soc. 2003, 125, 9578-9579. (b) Abbiati, G.; Beccalli, E. M.; Broggini, G.; Zoni, C. Regioselectivity on the Palladium-Catalyzed Intramolecular Cyclization of Indole Derivatives. J. Org. Chem. 2003, 68, 7625-7628. (c) Garg, N. K.; Stoltz, B. M. A Unified Synthetic Approach to the Pyrazinone Dragmacidins. Chem. Commun. 2006, 3769-3779. (d) Schiffner, J. A.; Machotta, A. B.; Oestreich, M. A Catalytic Asymmetric Fujiwara-Moritani Cyclization. Synlett 2008, 15, 2271-2274. (e) Bowie, A. L.; Trauner, D. Total Synthesis of (±)-Rhazinal Using Novel Palladium-Catalyzed Cyclizations. J. Org. Chem. 2009, 74, 1581-1586. (f) Schiffner, J. A.; Woste, T. H.; Oestreich, M. Enantioselective Fujiwara–Moritani Indole and Pyrrole Annulations Catalyzed by Chiral Palladium(II)-NicOx Complexes. Eur. J. Org. Chem. 2010, 174-182. (g) Donets, P. A.; Van der Eycken, E. V. Synthesis of the Azepinoindole Framework via Oxidative Heck (Fujiwara-Moritani) Cyclization. Synthesis 2011, 2147-2153. (h) Kandukuri, S. R.; Jiao, L.-Y.; Machotta, A. B.; Oestreich, M. Diastereotopic Group Selection in Hydroxy-DirectedIntramolecular CH Alkenylation of Indole under Oxidative Palladium(II) Catalysis. Adv. Synth. Catal. 2014, 356, 1597-1609. (i) Abozeid, M. A.; Sairenji, S.; Takizawa, S.; Fujita, M.; Sasai, Η. Enantioselective synthesis of tetrahydrocyclopenta(b)indole bearing a chiral quaternary carbon center via Pd(II)—SPRIX-catalyzed C— H activation. Chem. Commun. 2017, 53, 6887-6890.
- (5) (a) Zhang, H.; Ferreira, E. M.; Stoltz, B. M. Direct Oxidative Heck Cyclizations: Intramolecular Fujiwara–Moritani Arylations for the Synthesis of Functionalized Benzofurans and Dihydrobenzofurans. *Angew. Chem. Int. Ed.* **2004**, *43*, 6144-6148. (b) Youn, S. W.; Eom, J. I. Facile

Construction of the Benzofuran and Chromene Ring Systems via Pd<sup>II</sup>-Catalyzed Oxidative Cyclization. *Org. Lett.* **2005**, *7*, 3355-3358. (c) Ferreira, E. M.; Zhang, H.; Stoltz, B. M. C-H Bond Functionalizations with Palladium(II): Intramolecular Oxidative Annulations of Arenes. *Tetrahedron* **2008**, *64*, 5987-6001.

- (6) (a) Carral-Menoyo, A.; Ortiz-de Elguea, V.; Martínez-Nunes, M.; Sotomayor, N.; Lete, E. Palladium-Catalyzed Dehydrogenative Coupling: An Efficient Synthetic Strategy for the Construction of the Quinoline Core. *Mar. Drugs* **2017**, *15*, 276. (b) Carral-Menoyo, A.; Misol, A.; Gómez-Redondo, M.; Sotomayor, N.; Lete, E. Palladium(II)-catalyzed Intramolecular C-H Alkenylation for the Synthesis of Chromanes. *J. Org. Chem.* **2019**, *84*, 2048-2060.
- (7) (a) Kong, A.; Han, X.; Lu, X. Highly Efficient Construction of Benzene Ring in Carbazoles by Palladium-Catalyzed *endo*-Mode Oxidative Cyclization of 3-(3'-Alkenyl)indoles. *Org. Lett.* **2006**, *8*, 1339-1342. (b) Han, X.; Lu, X. Novel Palladium-Catalyzed Acyloxylation/Cyclization of 2-(3'-Alkenyl)indoles. *Org. Lett.* **2009**, *11*, 2381-2384.
- (8) Liu, C.; Widenhoefer, R. A. Palladium-Catalyzed Cyclization/Carboalkoxylation of Alkenyl Indoles. *J. Am. Chem. Soc.* **2004**, *126*, 10250-10251.
- (9) Schiffner, J. A.; Oestreich, M. All-Carbon-Substituted Quaternary Carbon Atoms in Oxindoles by an Aerobic Palladium(II)-Catalyzed Ring Closure onto Tri- and Tetrasubstituted Double Bonds. *Eur. J. Org. Chem.* **2011**, 1148-1154.
- (10) (a) Jaegli, S.; Dufour, J.; Wei, H.-I.; Piou, T.; Duan, X.-H.; Vors, J.-P.; Neuville, L.; Zhu, J. Palladium-Catalyzed Carbo-Heterofunctionalization of Alkenes for the Synthesis of Oxindoles and Spirooxindoles. *Org. Lett.* **2010**, *12*, 4498-4501. (b) Wu, T.; Mu, X.; Liu, G. Palladium-Catalyzed Oxidative Arylalkylation of Activated Alkenes: Dual C-H Bond Cleavage of an Arene and Acetonitrile. *Angew. Chem. Int. Ed.* **2011**, *50*, 12578-12581. (c) Mu, X.; Wu, T.; Wang, H.-Y.; Guo, Y.-I.; Liu, G.

Palladium-Catalyzed Oxidative Aryltrifluoromethylation of Activated Alkenes at Room Temperature. *J. Am. Chem. Soc.* **2012**, *134*, 878-881.

- (11) Ortiz-de-Elguea, V.; Sotomayor, N.; Lete, E. Two Consecutive Pd(II)-promoted C-H Alkenylation Reactions for the Synthesis of Substituted 3-Alkenylquinolones. *Adv. Synth. Catal.* **2015**, *357*, 463-473.
- (12) (a) Würtz, S.; Rakshit, S.; Neumann, J. J.; Dröe, T.; Glorius, F. Palladium-catalyzed oxidative cyclization of N-aryl enamines: from anilines to indoles. *Angew. Chem. Int. Ed.* **2008**, *47*, 7230–7233. (b) Neumann, J. J.; Rakshit, S.; Dröe, T.; Würtz, S.; Glorius, F. Exploring the Oxidative Cyclization of Substituted N-Aryl Enamines: Pd-Catalyzed Formation of Indoles from Anilines. *Chem. Eur. J.* **2011**, *17*, 7298–73033.
- (13) Kandukuri, S. R.; Schiffner, J. A.; Oestreich, M. Aerobic Palladium(II)-Catalyzed 5-endo-trig Cyclization: An Entry into the Diastereoselective C-2 Alkenylation of Indoles with Tri- and Tetrasubstituted Double Bonds. *Angew. Chem. Int. Ed.* **2012**, *51*, 1265-1269.
- (14) A different mechanism has been proposed for the reaction of *N*-aryl enamine carboxylates (Scheme 1c), that involves the initial palladation of the nucleophilic enamine. See reference 12.
- (15) For selected recent reviews, see: (a) Michael, J. P. Quinoline, Quinazoline and AcridoneAalkaloids. *Nat. Prod. Rep.* **2008**, *25*, 166–187. (b) Kaur, K.; Jain, M.; Reddy, R. P.; Jain, R. Quinolines and Structurally Related Heterocycles as Antimalarials. *Eur. J. Med. Chem.* **2010**, *45*, 3245–3264. (c) Garrido Montalbán, A. Quinolines and Isoquinolines. In *Heterocycles in Natural Products Synthesis;* Majumdar, K. C.; Chattopadhyay, S. K. Eds.; Wiley-VCH: Weinheim, Germany, 2011, pp. 299–339. (d) Afzal, O.; Kumar, S.; Haider, Md R.; Ali, Md R.; Kumar, R.; Jaggi, M.; Bawa, S. A Review on Anticancer Potential of Bioactive Heterocycle Quinoline. *Eur. J. Med. Chem.* **2015**, *97*, 871-910.

- (16) For a review, see: (a) Hilgeroth, A.; Baumert, C.; Coburger, C.; Seifert, M.; Krawczyk, S.; Hempel, C.; Neubauer, F.; Krug, M.; Molnar, J.; Lage, H. Novel Structurally varied *N*-Alkyl 1,4-Dihydropyridines as ABCB1 Inhibitors: Structure-Activity Relationships, Biological Activity and First Bioanalytical Evaluation. *Med. Chem.* **2013**, *9*, 487-493. For representative examples, see: (b) Hemmer, M.; Krawczyk, S.; Simon, I.; Lage, H.; Hilgeroth, A. Discovery of Substituted 1,4-Dihydroquinolines as Novel Class of ABCB1 Modulators. *Bioorg. Med. Chem.* **2015**, *23*, 5015-5021. (c) Hemmer, M.; Krawczyk, S.; Simon, I.; Hilgeroth, A. Discovery of Substituted 1,4-Dihydroquinolines as Novel Promising Class of P-glycoprotein Inhibitors: First Structure–Activity Relationships and Bioanalytical Studies. *Bioorg. Med. Chem. Lett.* **2015**, *53*, 3005–3008.
- (17) (a) Kumar, A.; Kumar, V.; Alegria, A. E.; Malhotra, S. V. Synthetic and Application Perspectives of Azapodophyllotoxins: Alternative Scaffolds of Podophyllotoxin. *Curr. Med. Chem.* **2011**, *18*, 3853-3870. (b) Chernysheva, N. B.; Tsyganov, D. V.; Philchenkov, A. A.; Zavelevich, M. P.; Kiselyov, A. S.; Semenov, R. V.; Semenova, M. N.; Semenov, V. V. Synthesis and Comparative Evaluation of 4-oxa- and 4-aza-podophillotoxins as Antiproliferative Microtubule Destabilizing Agents. *Bioorg. Med. Chem. Lett.* **2012**, *22*, 2590–2593.
- (18) (a) Bodor, N. Farag, H. H.; Barros, M. D. C.; Wu, W.-M.; Buchwald, P. In Vitro and In Vivo Evaluations of Dihydroquinoline- and Dihydroisoquinoline-based Targetor Moieties for Brain-specific Chemical Delivery Systems. *J. Drug Target.* **2002**, *10*, 63–71. (b) Ţîntas, M.-L.; Foucout, L.; Petit, S.; Oudeyer, S.; Gourand, F.; Barré, L.; Papamicaël, C.; Levacher, V. New Developments in Redox Chemical Delivery Systems by Means of 1,4-Dihydroquinoline-based targetor: Application to galantamine delivery to the brain. *Eur. J. Med. Chem.* **2014**, *81*, 218-226.
- (19) Dong, Y.; Dong, L.; Chen, J.; Luo, M.; Fu, X.; Qiao, C. Synthesis and Biological Evaluation of *N*-Alkyl-1,4-dihydroquinoline Prodrugs of Scutellarin Methyl Ester as Neuroprotective Agents. *Med. Chem. Res.* **2018**, *27*, 1111–1121.

- (20) (a) Foucout, L.; Gourand, F.; Dhilly, M.; Bohn, P.; Dupas, G.; Costentin, J.; Abbas, A.; Marsais, F.; Barré, L.; Levacher, V. Synthesis, Radiosynthesis and Biological Evaluation of 1,4-Dihydroquinoline Derivatives as new Carriers for Specific Brain Delivery. *Org. Biomol. Chem.* **2009**, 7, 3666–3673. (b) Gourand, F.; Ţîntaṣ, M.-L.; Henry, A.; Ibazizenè, M.; Dhilly, M.; Fillesoye, F.; Papamicaël, C.; Levacher, V.; Barré, L. Delivering FLT to the Central Nervous System by Means of a Promising Targeting System: Synthesis, (11C)Radiosynthesis, and in Vivo Evaluation. *ACS Chem. Neurosci.* **2017**, 8, 2457-2467.
- (21) Zhang, D.; Llorente, I.; Liebeskind, L. S. Versatile Synthesis of Dihydroquinolines and Quinoline Quinones using Cyclobutenediones. Construction of the Pyridoacridine Ring System. *J. Org. Chem.* **1997**, *62*, 4330-4338.
- (22) (a) Skyler, D.; Heathcock, C. H. The Pyridoacridine Family Tree: A Useful Scheme for Designing Synthesis and Predicting Undiscovered Natural Products. *J. Nat. Prod.* 2002, 65, 1573–1581.
  (b) Delfourne, E.; Bastide, J. Marine Pyridoacridine Alkaloids and Synthetic Analogues as Antitumor Agents. *Med. Res. Rev.* 2003, 23, 234–252.
- (23) (a) Kouznetsov, V.; Vargas Mendez, L.Y.; Melendez Gomez, C.M. Recent Progress in the Synthesis of Quinolines. *Curr. Org. Chem.* **2005**, *9*, 141–161. (b) Barluenga, J.; Rodríguez, F.; Fañanás, F. J. Recent Advances in the Synthesis of Indole and Quinoline Derivatives through Cascade Reactions. *Chem. Asian J.* **2009**, *4*, 1036–1048. (c) Sridharan, V.; Suryavanshi, P. A.; Menéndez, J. C. Advances in the Chemistry of Tetrahydroquinolines. *Chem. Rev.* **2011**, *111*, 7157–7259. (d) Solomon, V. R.; Lee, H. Quinoline as a Privileged Scaffold in Cancer Drug Discovery. *Curr. Med. Chem.* **2011**, *18*, 1488–1508. (e) Alajarín, R.; Burgos, C. Six-membered Heterocycles: Quinoline and Isoquinoline. In *Modern Heterocyclic Chemistry*; Volume 3, Álvarez-Builla, J., Vaquero, J. J., Barluenga, J., Eds.; Wiley-VCH: Weinheim, Germany, 2011; pp. 1527–1629.

- (24) (a) Wang, D.-H.; Engle, K. M.; Shi, B.-F.; Yu, J.-Q. Ligand-Enabled Reactivity and Selectivity in a Synthetically Versatile Aryl C-H Olefination. *Science* **2010**, *327*, 315–319. (b) Engle, K. M.; Yu, J.-Q. Developing Ligands for Palladium(II)-Catalyzed C–H Functionalization: Intimate Dialogue between Ligand and Substrate. *J. Org. Chem.* **2013**, *78*, 8927–8955. (c) Engle, K. M. The Mechanism of Palladium(II)-mediated C-H Cleavage with Mono-*N*-protected Amino Acid (MPAA) Ligands: Origins of Rate Acceleration. *Pure Appl. Chem.* **2016**, *88*, 119–138.
- (25) Yuan, K.; Soulé, J. F.; Dorcet, V.; Doucet, H. Palladium-Catalyzed Cascade sp<sup>2</sup> C–H Bond Functionalizations Allowing One-Pot Access to 4-Aryl-1,2,3,4-tetrahydroquinolines from *N*-Allyl-*N*-arylsulfonamides. *ACS Catal.* **2016**, *6*, 8121-8126.
- (26) DFT Calculations were run with the Gaussian 16 suite of programs. See Supporting Information for details.
- (27) When the computed energies of the structures in Figures 3 and 4 were compared a stabilizing effect of the coordination of the oxygen to palladium by ca. 2 kcal/mol was noted. See SI for further details.
- (28) The diastereomers could not be separated by chromatographic methods and the ratio was stablished by integration of representative signals in the <sup>1</sup>H NMR spectrum (for **5gb and 5gc**) or in the <sup>13</sup>C NMR (for **5gl**). The diastereoselectivity could not be improved in the presence of MPAA, acids, or changing the palladium precatalyst. See SI for additional assays performed.
- (29) Jiang, T.; Huynh, K.; Livinghouse, T. Substrate Structural Effects in Yttrium(III)-Catalyzed Hydroamination/Cyclizations of 1,2-Disubstituted and 1,1,2-Trisubstituted Aminoalkenes Terminated by 2-(Phenyl) and 2-(2-Heteroarenyl) Groups. *Synlett* **2013**, *24*, 193-196.
- (30) Race N.; Bower, J. Palladium Catalyzed Cyclizations of Oxime Esters with 1,2-Disubstituted Alkenes: Synthesis of Dihydropyrroles. *Org. Lett.*, **2013**, *15*, 4616-4619.

- (31) Watanabe, T.; Oishi, S.; Fujii, N.; Ohno, H. Gold-Catalyzed Hydroarylation of Allenes: A Highly Regioselective Carbon–Carbon Bond Formation Producing Six-Membered Rings. *Org. Lett.* **2007**, *9*, 4821-4824.
- (32) Ye, K.-Y.; Dai, L.-X.; You, S.-L. Enantioselective Synthesis of 2,5-Dihydrobenzo[*b*]azepine Derivatives *via* Iridium-catalyzed Asymmetric Allylic Amination with 2-Allylanilines and Ring-Closing-Metathesis Reaction. *Org. Biomol. Chem.* **2012**, *10*, 5932-5939